


D-Link 2004 Annual Report

"Our business in 2004 was profitable in every geographic market, customer segment and product category." - Ken Kao Chairman and CEO





about the cover

In fiscal 2004, D-Link drove global revenue and NET INCOME TO RECORD HIGHS. D-LINK'S EXTENSIVE NETWORK OF IN-COUNTRY BUSINESS UNITS ALLOWED THE COMPANY TO COMPETE AGGRESSIVELY WITH IN-MARKET DATA AND TECHNOLOGY ASSESSMENTS, DELIVERING QUALITY PRODUCTS TO BEST SERVE EACH MARKET INDIVIDUALLY.

## **D-Link Fiscal 2004 Review**

(U.S. Dollars in Thousands)	2004	2003	Change	2002	2001
Net Sales	\$966,584	\$728,062	33%	\$583,560	\$510,291
Operating Income	\$78,952	\$46,655	69%	\$18,745	\$15,256
Income Before Tax	\$96,381	\$45,246	113%	\$28,749	\$30,044
Net Income	\$77,966	\$39,992	95%	\$25,075	\$28,196

NT\$33.36=US\$1. The average annual exchange rate for 2004 NT\$34.36=US\$1. The average annual exchange rate for 2003 NT\$34.62=US\$1. The average annual exchange rate for 2002

(U.S. Dollars in Thousands)	2004	2003	2002	2001
Cash & Cash Equivalents	\$120,515	\$90,620	\$57,762	\$90,394
Total Assets	\$814,977	\$700,592	\$541,990	\$503,998
Working Capital	\$231,611	\$169,995	\$215,405	\$215,405
Long Term Loans	\$685	\$6,580	\$86,632	\$86,632
Shareholders' Equity	\$367,315	\$298,952	\$276,619	\$276,619
Shares Outstanding**	535,521	501,777	494,378	445,944

NT\$31.75=US\$1. The prevailing rate on December 31, 2004 NT\$33.93=US\$1. The prevailing rate on December 31, 2003 NT\$34.62=US\$1. The prevailing rate on December 31, 2002



## Letter to Shareholders, Customers, Partners, and Employees

Ken Kao Chairman and Chief Executive Officer D-Link Group Two Thousand and Four has been a year of momentous growth for D-Link. Our 2004 product shipments, revenue, operating income and earnings per share were all company records. Our business was profitable in every geographic market, customer segment and product category. We continued to establish D-Link as the world's number one SOHO and home networking, broadband and communication solutions provider.

In fiscal year 2004, D-Link assertively drove record global consolidated revenue to US \$967 million (NT \$32.2 billion), a year-over-year increase of 33 percent compared to fiscal 2003 US \$728 million (NT \$25.0 billion). Net income increased 95 percent, to US \$77.9 million (NT \$2.6 billion); compared to fiscal 2003 of US \$40 million (NT \$1,374 million).

We successfully grew gross profit by 38 percent, operating profit by 69 percent, and earnings per share by 95 percent.

We are a dominant market leader in numerous market segments and have increased investments in digital home technologies, channel expansion and global market development. We continued to introduce affordable, standard-based products resulting in significant market share increases for 2004.

The D-Link brand is stronger than ever and we are well-prepared for the next phase of our company's growth. As we move forward into 2005, dedication to excellence in technology innovation, outperforming the competition, and creating greater shareholder and customer value will continue to be driving factors behind our actions.

#### Dominating Worldwide Presence

We extended our global reach and advantage over the competition in 2004 with successful expansion of in-country business units to 90 offices serving more than 100 countries in over 5 continents worldwide.

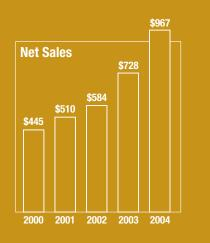
D-Link business units deliver competitive products, perfectly suited to the diverse market needs of individual countries through inmarket data collection and technology assessments.

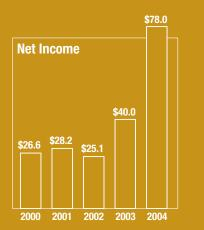
Because D-Link is strategically located in-country with sales, marketing and customer support, the company is better able to integrate key product initiatives and ideas in unity worldwide.

This extensive sales network has enabled D-Link to drive sales revenues evenly from the major 3 markets of the world; i.e. North America (33%), EMEA (Europe including Russia, Middle East and Africa) (33%) and APAC and Others (34%).

"D-Link's fiscal 2004 was the most successful of the 19 years since our founding"

- Ken Kao





#### North America

For fiscal year 2004, the North America region sales grew 20 percent to US \$322 million on a year-over-year basis and accounted for 33 percent of the company's consolidated revenue.

The North America region continued its strategic leadership role in product planning, product development and product marketing in 2004. In addition to research and development, sales and marketing services and regional management for North America, the region made significant inroads with emerging technologies for the digital home, including high-growth areas such as wireless, VoIP and multimedia. The North America region also realized significant growth from new business opportunities with increased penetration to corporate customers through the company's extensive channel structure.

#### Europe, the Middle East and Africa

The EMEA business units drove a steady revenue increase to US\$ 315 million, posting a solid 40 percent gain in fiscal 2004, representing 33 percent of the company's consolidated revenue.

Our EMEA region successfully completed a consolidation plan, which unified sales, marketing and product strategies across all countries in the region. This unification effort resulted in a stronger brand presence for D-Link throughout Europe, the Middle East and Africa, increasing the leverage of each individual country to penetrate markets and win new business. D-Link brand equity has been well recognized in EMEA. Particularly in Russia, where D-Link's sales grew 78% year-over-year.

The EMEA business units achieved success with a significant percentage of sales coming from switching, security and wireless networking sales into small and medium-sized enterprise. In addition, broadband CPE sales to service providers in Europe and Russia were particularly booming thanks to the penetration of ADSL technology, and D-Link's strong product offering and dominant market position.

#### ASIA PACIFIC AND OTHER REGIONS

The Asia Pacific and Other emerging market regions grew 37 percent to US \$330 million in fiscal 2004, representing 34 percent of the company's consolidated revenue.

D-Link continues to be one of the top three broadband equipment suppliers in Japan. In Latin America, D-Link dominated the market with contract wins from major telecommunication companies and sales growth of 233% in 2004. In Australia, the company captured a 60 percent market share by being the number one Digital Subscriber Line (DSL) provider with telecommunication companies across the board. In 2004, D-Link India marked its tenyear anniversary with numerous awards and a marked increase in sales. In India, D-Link is the market leader of both low and highend networking and structured cabling.

#### Selling to Consumer, Business and Broadband Customers

We evaluated and modified our business strategy in 2004 to strategically focus on the three distinct customer segments D-Link sells to worldwide: the end-user consumer, the business customer and the broadband provider. Our award-winning consumer products are effectively meeting worldwide customer demand in an exceedingly timely and costeffective manner. D-Link offers consumers advanced connectivity products that are easy to use, superior in performance, and above all, of great value.

D-Link's core competency is in Ethernet networking, and the company drives innovation and development by producing a wide range of powerful high-end wired and wireless networking solutions for businesses at the enterprise, workgroup and departmental processing levels.

As broadband provides more consumers and small businesses worldwide high-speed access to the Internet, D-Link offers the key connectivity hardware, interactive media and security solutions to the end-user through service providers worldwide. D-Link develops a wide range of broadband products perfectly suited for service providers to sell to consumers and businesses today.

#### A WORD ON ALPHA NETWORKS

The successful reorganization initiative to carve out the OEM/ODM business from the D-Link Brand business resulted in streamlined operational efficiency and increased business opportunities for D-Link and Alpha Networks companies. Alpha Networks successfully went IPO in 2004 and continued its successful expansion with a more diversified customer base, ending the fiscal year with US \$422 million in revenue.

## A Word of Thanks to our Shareholders, Customers, Partners and Employees

Our goal is to be a great company in all facets of business. We are not just satisfied with our number one position in global SOHO and home networking. We strive to be number one in global SMB networking as well. We maintain very high expectations and are confident about our future. We are proud of our record-setting accomplishments in 2004 and will build on this momentum.

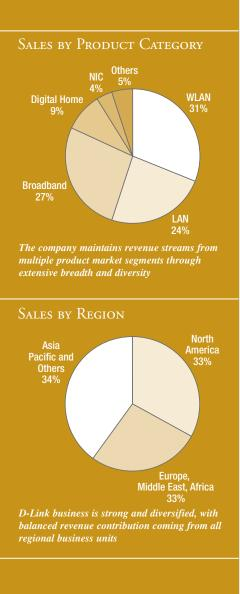
In 2005, we will continue to be driven by product innovation, while analyzing all markets and listening to our customers' needs to help determine the direction of our business. The company is well-positioned to leverage our past success in consumer networking to further grow its sales into the SMB and service provider market segments worldwide.

I wish to thank our shareholders, customers, partners and employees for their support in 2004. We are eager to meet the challenges ahead as we direct our resources to major growth areas, encourage the enthusiasm and determination within each D-Link team member, and drive to become a more competitive and successful company in 2005 and beyond.

Kun Kao

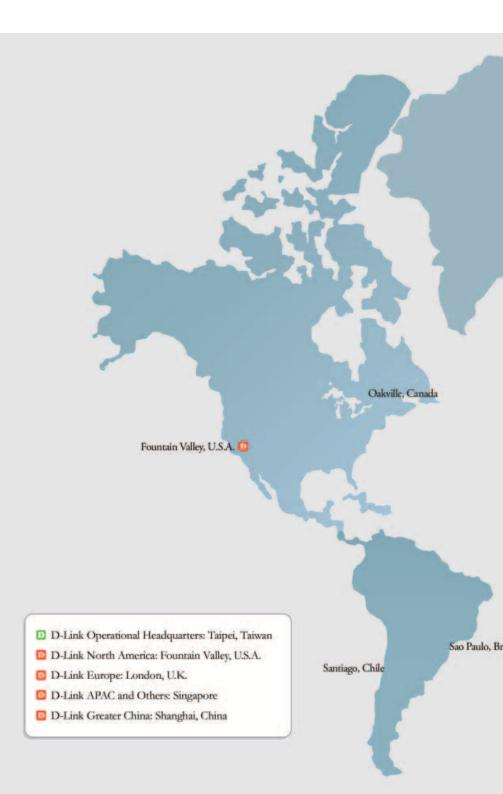
Ken Kao Chairman and Chief Executive Officer, D-Link Group

Technology expertise, market forecasting and product breadth give D-Link the strength to aggressively compete with quality hardware at an affordable price point in a variety of markets



# **GLOBAL PRESENCE**

1700 Employees serving over 100 countries through 90 offices in over 5 continents



## Now more than ever, the world is a global marketplace.

Different regions are being served locally while embracing many of the same worldwide standards. D-Link creates innovative technology that strictly adheres to industry standards, delivers maximum interoperability and serves the global marketplace with local, regional and worldwide offices. D-Link is the worldwide leader and award-winning designer, developer, and manufacturer of wireless and Ethernet networking, broadband, multimedia, digital electronics, voice and data communications solutions. D-Link is dedicated to "Building Networks for People." This "Building Networks for People" connectivity solutions concept is designed to give users the ability to share broadband access, voice, video, data and more importantly, ideas - whether they're around the world or in the next room.



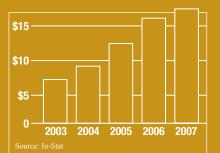
"D-Link has shown exceptional revenue and product growth in the SOHO, SMB and Enterprise connectivity markets for North America in 2004. Their product portfolio well positions them to continue driving significant business in these key markets."

 Joshua Johnson, Senior Analyst, Synergy Research Group

## **COMPUSA**

CompUSA Named D-Link as Networking Vendor of the Year for 2004

Home Network Total Device Revenue Forecast (U.S.\$ in Billions)




Broadband access and laptop sales continue to be strong drivers for home networking equipment sales. D-Link is well-positioned to continue driving sales of home networking and digital home devices.

Dr Pepper/Seven Up, Inc., the largest beverage division of Cadbury Schweppes plc (NYSE: CSG), North America was looking for a way to universally connect 325 field sales people and virtual offices of various sizes to both the Internet and to Dr Pepper/Seven Up corporate servers.

Dr Pepper/Seven Up was able to find the right balance of scalability, performance, reliability with D-Link Broadband Routers for their remote sales force.

"The D-Link routers have exceeded our expectations," said John Hess, director of Network Service Management at Dr Pepper/Seven Up, Inc. "D-Link's support has been great, and the easy installation of the routers has allowed us to deploy them rapidly and better anticipate the technical needs of our sales force." D-Link is a leading supplier of home and business networking for North America, and a pioneer in the emerging digital home market




.........



▲ D-Link remains a dominant player in the burgeoning Wireless home networking market

 The major trend in the industry is enabling seamless connections between computers and consumer electronic devices; D-Link makes quality digital home devices to bridge these connections



## North America Sales for WLAN Equipment in 2004 grew 30 percent (yoy) to \$2.8 billion.

SOURCE: SYNERGY RESEARCH GROUP, INC.

## D-Link North America revenue grew to US \$322 million, up 20% year-over-year, representing 33% of global revenue for 2004.

D-Link North America teams serve one of the world's largest markets for information technology from the North America headquarters in Fountain Valley, California, overseeing business in the U.S., Canada and Mexico.

D-Link North America wireless networking revenue grew faster than the industry with a 42% gain, and the company notably grew business-tobusiness development while expanding in the crucial small to medium business and service provider channel segments.

D-Link North America continued its contribution of product planning, product marketing, and product development leadership with the introduction of next-generation connectivity technology, and synchronized efforts with corresponding worldwide business units.

In 2004, D-Link North America successfully expanded its retail channel business with a market share increase of 21%, retail shelf space expansion of over 40%, and the successful penetration into six new retail chains that now carry D-Link consumer connectivity products.

The company orchestrated resurgence in selling to corporate customers in North America with the launch of D-Link Business Solutions, a strategic campaign to win networking business in the small to medium business market space. Through increased support of D-Link partners and resellers, the company acquired major customers looking for standard-based and affordable means to apply next-generation networking technology. D-Link is well-suited to be an aggressive participant in the SMB market segment and will continue its focus on gaining market share.

D-Link North America struck major deals and partnerships with some of the world's largest companies in 2004. The result of these company-tocompany synergies will continue to bring D-Link significant business opportunities and penetration into new and emerging markets.

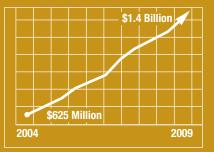
D-Link also strengthened its business in Canada and Mexico with the launching of new connectivity products and business programs well-suited for these growing markets.

D-Link North America continues to significantly augment worldwide net sales for fiscal 2004 by market and product research to intelligently choose the right technologies and products at the right time.

"With its double-digit growth in both port shipments and revenue, D-Link is the fastest growing vendor of LAN switches in EMEA"

- Peter Hulleman IDC

Western European Security Application Market Forecast



D-Link EMEA is focused on winning business in the rapidly growing security hardware market segment

Source: IDC



D-Link was Named "Data Networking Vendor Partner of the Year" from Computer Reseller News Channel Award 2004 in the UK

The David Lewis Centre, spread over a 170-acre campus in rural Cheshire, is the largest UK provider of a range of medical, educational, residential and assessment services for people with complex epilepsy and other neurological conditions. The centre, which celebrated its centenary in 2004, consists of 26 buildings housing over 700 regular staff and 300 residents of all ages. A registered charity, the centre helps to enrich the lives of thousands of people every year.

At the centre's main administration building, D-Link wireless technology has been deployed to provide wireless roaming coverage. D-Link wireless access now provides seamless network access for several hundred users on the campus.

"Using wireless technology from D-Link has enabled us to branch out our network cost effectively and provided plenty of flexible ways of growing and expanding," said Alex Taylor, IT Manager. "Without it, we would not have the faith in our network's ability to help us deliver improved medical, educational, residential and assessment services for people in need." D-Link EMEA maintained its leading position as a #1 supplier of networking equipment throughout the region



D-Link is empowering the business sector with powerful, secure wireless network connectivity throughout the region



▲ Secure connections for the business traveler present growing opportunities for D-Link firewall and VPN solutions



On the security side, EMEA is expected to come on very strong, grabbing 34% of worldwide annual security revenues by 2007. source: In-Stat

## D-Link EMEA sales grew 40% on a year-over-year basis to US \$315 million, representing 33% of global revenue for 2004.

Strongest revenue growth came from Russia, which was up 78% compared to 2003. Broadband CPE products, AP, and ADSL significantly drove growth for the entire year of 2004. Strategically, this area has grown its business units to 30 countries with a total of 42 sales offices during 2004.

D-Link EMEA successfully consolidated marketing and sales strategies in 2004, resulting in a cumulative strength across multiple countries, further solidifying D-Link as the networking leader throughout Europe, the Middle East and Africa.

In 2004, strong brand recognition coupled with high-quality products at affordable price points enabled D-Link EMEA to win share of emerging market sectors arising from the widespread adoption of broadband connectivity for both consumer and business.

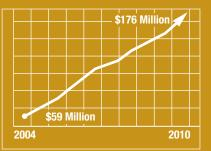
Wireless networking, multimedia and multiplayer gaming are readily becoming mainstream technologies, and D-Link EMEA is well-poised to take advantage of resulting opportunities. In addition, workgroup to enterprise LAN switching business has seen steady growth.

Sales of security products are expected to grow significantly over the next six years. D-Link EMEA aims to repeat the success of its router, firewall and VPN business with strong product portfolios in the emerging security hardware segments, including both intrusion detection and threat management solutions.

D-Link EMEA launched a specialized, instructor-led training initiative aimed at channel partners to increase their knowledge of specific D-Link technology areas and gain a formal accreditation reflecting their expertise. This effort is one of many initiatives led by the D-Link EMEA team to grow and strengthen its channel business. "'The global market is experiencing record growth and D-Link has helped open the market to new users with their aggressive pricing and the stratification of their Broadband, LAN and WLAN product lines."

- Sam Lucero In-Stat

Number of APAC Homes Using Broadband Internet



D-Link supplies both backbone switching and end-user connection devices into the burgeoning broadband markets in the Asia Pacific and surrounding regions

Source: Strategy Analytics



D-Link Wins CRN's "Most Admired Company" Award in India for 2004

D-Link Wins the Nova Channel Award in Taiwan for 2004

Tecumseh India, the #1 independent manufacturer of air conditioner compressors in India, deployed a D-Link Gigabit switching solution using state-of-the-art layer 3 switching technology supported by a fiber backbone, with a Gigabit interface for inter-departmental connectivity.

The D-Link high-speed, secure network gives remote access from any of the campus buildings, with remote management for the network administrator, which has resulted in operational cost savings for Tecumseh India. D-Link is the Market Leader in Networking and Connectivity Segments Throughout the Asia Pacific and Surrounding Regions





 D-Link is connecting both backbone and workgroup connectivity throughout the Asia Pacific and surrounding regions



▲ D-Link wireless networking is enabling anytime, anywhere access to the Internet and corporate headquarters for business

 A D-Link played a large part in bringing largescale Broadband and VoIP deployment to consumers in the region with major project wins in Taiwan, India, and Australia/New Zealand



THE WORLDWIDE TELECOMMUNICATIONS MARKET WILL CONTINUE GAINING MOMENTUM AND IS FORECASTED TO REACH \$1.2 TRILLION IN 2007. SOURCE: IDC

## D-Link APAC and Other areas grew its revenue 37% to US \$330 million, representing 34% of global revenue for 2004.

In 2004, D-Link Asia Pacific, Latin America, Australia, India and surrounding regions successfully strengthened the worldwide brand, expanded sales channels and distribution partnerships, while introducing both high and low-end connectivity, broadband and networking products well-matched for these diverse market segments.

D-Link APAC and Other emerging markets not only grew revenue 37% but also were key contributors to global consolidated profits for fiscal year 2004. Looking at Latin American business, D-Link phenomenally grew its sales 233% in 2004. This was made possible by a slew of contract wins with major telecommunication companies in the region.

The regional business units are well-situated in their respective markets where the company is showing market leadership with strong and sustained growth. While competitors extol the promise and potential of expansion into these rapidly expanding markets, D-Link is successfully reaping its rewards and enjoying first-mover advantage.

Widespread adoption of broadband Internet access worldwide is a driving force for the region's growth. The company had major wins in the telecommunication markets in Brazil, Taiwan, India and Australia/New Zealand with large deployments of ADSL, VDSL and VoIP products through extensive service provider relationships.

Since 1986, the company has worked to build a global network of strong channel partners and has worked hard to ensure that lasting relationships are formed in virtually every market.

We strengthened our local presence in each of the markets we have presence in throughout the region. In total, the region boasts 44 sales offices in 16 countries, and an extensive distribution network that is second to none.

### **D-LINK CONSUMER Products**



#### Home Networking D-Link is a dominant player

in home networking with award-winning products that are powerful and easy to use



Cable/DSL Modems D-Link broadband modems are standard-based connectivity solutions sold through the retail channel and service providers

#### Multimedia

D-Link MediaLounge-branded products bring new options to the consumer in the digital home by uniting PCs and devices to a home entertainment system



#### Voice & IP Communications

D-Link VoIP products are sold through retail, partners and service providers, bringing affordable calling options over an Internet connection



# Internet Cameras D-Link SecuriCam cameras bring anytime, anywhere access to live video streams

in the world



## Video Conferencing

D-Link i2eye products turn standard televisions into powerful videophones, empowering users to easily connect and make videophone calls over a broadband connection

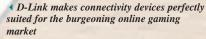


## USB/Firewire in plug-and-play, high-bandwidth connectivity solutions for computers,



Home Network Storage drives are ideal storage devices for consumers to house their entire library of digital music, photos and data files for instant access







▲ Anytime, anywhere access to broadband Internet continues to drive sales of home networking to the consumer

• D-Link is a market leader in digital home devices, bridging a home network to the television in the living room

12 D-Link 2004 Annual Report



# Consumer and the Digital Home

Total media networking connections will grow from over 51 million in 2005 to over 223 million in 2009, A 29% annual growth rate

SOURCE: IN-STAT

#### D-Link remains a worldwide leader and award-winning designer, developer, and manufacturer of connectivity solutions for consumers in the digital home.


D-Link successfully extended its Digital Home campaign in 2004 with numerous product introductions of next-generation networking, storage, multimedia, gaming, VoIP and security solutions for the consumer market. The D-Link Digital Home strategy looks to the future of where the consumer market is heading, delivering new entertainment and communication devices so consumers can experience anywhere, anytime access inside their home to media, data, peripherals, and friends and family connections.

The explosion of high-speed Internet access continues to open up opportunities for D-Link in the world of consumer computing. Voice, video and data convergence combining digital and analog technology allows D-Link to deliver real products like digital media players, IP-based remote security devices and video conferencing for consumers.

As the company continues its successful development of leading wired and wireless streaming media technologies, D-Link wireless media solutions gives consumers greater choices for experiencing home digital entertainment. D-Link reached out and formed strategic alliances in 2004 with some of the world's largest consumer technology companies, including both Microsoft and Intel. Strategic alliances provide D-Link with a greater knowledge base for the development of next-generation, standards-based media devices as well as assured product compatibility with upcoming operating systems and computer hardware.

Strong manufacturing capability, keen market sense and esteemed design skills in standards-based technology enables D-Link to continually expand its scope and develop next-generation technology that is affordably priced for today's consumer marketplace.

### **D-LINK BUSINESS PRODUCTS**



### Switching

D-Link business-class Ethernet switching products bring price for performance leading solutions to the Small to Medium (SMB) and Enterprise Businesses

Enterprise Wireless D-Link *Air*Premier wireless solutions are designed for medium to large businesses sets for both indoor and outdoor WLAN applications

Hot Spot Gateways D-Link Ai/Spot products deliver turn-key solutions for businesses and service providers looking to provide

public wireless network connectivity and services to mobile visitors





**Firewalls** D-Link NetDefend family of products effectively protect networks, corporate resources and data communication from outside intrusion

#### VPNs

Network (VPN) products establish strong and secure connections to business headquarter office worker and business traveler



#### Internet Cameras D-Links full-featured camera

surveillance systems provide remote video and audio monitoring, recording and pan/tilt/zoom over the Internet for business



#### KVM Switches

D-Link Keyboard, Video, Mouse (KVM) switches allow for easy management of multiple PCs or servers integrator





D-Link is committed to making its resellers and partners successful with strong programs, support and product solutions



D-Link's core competency is in wired Ethernet connectivity and the company delivers next generation 10-Gigabit networks for today's growing business

**▲** *D*-*Link is empowering the business traveler* with remote connections, wireless connectivity and secure access to corporate offices



## Business

Worldwide IT spending reached \$965 Billion in 2004 and will reach \$1.2 Trillion in 2008 source: IDC

D-Link delivers a wide range of powerful networking and connectivity solutions designed to bring exceptional value for business at the enterprise, workgroup and departmental processing levels.

D-Link switching and connectivity products are a dominant force in business environments, delivering increased network performance, increased network scalability, and decreased costs over time for the information technology (IT) manager and decision maker.

D-Link delivers powerful solutions for deploying or upgrading to Gigabit Ethernet throughout an entire network including server farms, ISP backbone and campus-wide connectivity.

D-Link engineers continually push the innovation envelope to develop next-generation, standards-based IT solutions that businesses, whether small or large, can experience today. This philosophy strengthens D-Link's stature as a viable alternative to more expensive, proprietary-based solutions by bringing the same level of performance with better value.

In 2004, D-Link delivered a series of 10-Gigabit switching products, branded D-Link xStack<sup>™</sup>, that provide exceptional performance of up to 1.4 Terabits of switching capacity with price points that cannot be matched in the industry. The D-Link xStack line of connectivity solutions gained widespread acceptance and the company looks to build on this success in 2005 with numerous product extensions to the xStack line.

With higher security protocols, increased bandwidth over multiple radio channels, and better management and control being built into wireless devices, the technology continues to gain acceptance as a mainstream solution for connectivity in business. D-Link delivers robust indoor and outdoor wireless networking solutions, branded D-Link AirPremier, for business that interoperates seamlessly with wired Ethernet networking.

D-Link remains steadfast in our approach to bring value to end-user business customers and better incentives to resellers and partners selling D-Link Business Solutions. We will continue to deliver competitive products, programs and support services for business in 2005 and beyond.

### **D-Link Broadband Products**



Broadband Modems D-Link modems are devices that deliver strong, high-speed Internet



**Broadband Routers** D-Link's strength in engineering brings customizable router provider selling to the end-user consumer

## Voice & IP

**Communications** D-Link VoIP products are primarily sold through VoIP service providers, bringing affordable calling options over an Internet connection





### Video Conferencing D-Link video-phones represent another value-add solution for service providers selling to the



### Internet Cameras D-Link SecuriCam Internet cameras represent another value-add option for service providers to bring streams over the Internet to the home consumer



D-Link business-class Ethernet switching products are robust solutions capable of providing worldwide service provider networks






D-Link has extensive relationships with the world's largest Internet service providers



▲ Service provider relationships present continued business opportunities for D-Link as service providers integrate additional access services to the home such as home networking

 Broadband access will continue to gain widespread adoption as consumers realize the benefits of always on, high-speed access





## BROADBAND

According to Parks Associates, by 2009, more than 40 million U.S. households will have a data network, and more than 20 million of these data networks will originate from an ISP.

## D-Link offers cost-effective, feature-rich telecommunications solutions for any network.

As broadband provides more and more consumers with high-speed access to the Internet, D-Link continues to offer core connectivity devices and next-generation interactive media solutions to empower users in the digital home to take full advantage of the faster Internet speeds.

Internet service providers know the future of their business depends on their ability to increase the monthly revenue from customer subscriptions. D-Link utilizes its extensive set of relationships with major service providers, presenting an extensive set of viable network extension options for the service provider, including home networking, media streaming and content delivery, IP-based remote security monitoring, firewall protection, VoIP and videoconferencing technology.

Broadband service providers are also marketing business applications, such as virtual private networks, network storage or integrated voice, as reasons for businesses to go broadband. Operational and economic efficiencies from network convergence will prompt business users to layer voice services on top of their IP VPN circuits. Increasingly, VoIP is seen as a logical and desirable complimentary service to VPNs. D-Link has developed a wide range of broadband products ready for businesses to implement today. Extensive product breadth gives D-Link the diversity and strength needed to adapt to future emerging markets and opportunities.

D-Link's industry recognized broadband, media and networking solutions provide valuable cost savings and enhanced communication features for the home or business network, and present a considerable set of business opportunities to the Internet service provider. D-Link maintains strength through an extensive network of design, development, and manufacturing facilities worldwide



The Wujiang manufacturing facility has a total floor space of 70,500 square feet



The Goa manufacturing facility in India has a total floor space of 49,837 square feet



The Dongguan facility has a total floor space of 426,000 square feet





**A** *D*-Link engineers have an extensive range of design and testing equipment to produce next-generation technology



▲ D-Link has built an extensive network of distribution and delivery channels that brings products to over 100 countries everyday

Automated robotic manufacturing equipment allows D-Link to deliver mass quantities of product while reducing overall production costs

# Product Design, Development, and Delivery

Forecasting emerging markets and delivering solutions with the highest quality, while choosing strategically sound business partners for successful marketing and distribution, are keys to the successful introduction and sale of technology to consumers. D-Link has mastered these activities with increased agility and has introduced the right product to the right market at the right time with increased consistency and success for Consumer, Business and Broadband market segments.

D-Link continues to be a global leader in the design, manufacturing, and global delivery of networking, broadband and communications technology. One of D-Link's fundamental strategic touchstones has been a total commitment toward making high-quality technology products, achieving manufacturing excellence and delivering solutions on a worldwide scale.

Each year, profits are allocated to improve capabilities in creating nextgeneration products. D-Link reinvests profits back into the key areas of the company such as sophisticated test equipment, quality engineering talent and improved operational facility. This investment fundamentally increases the core equity and future capability of the company.

For over 19 years, D-Link has been delivering cutting-edge, highperformance products on a global scale, all designed within standardsbased technologies. Serving both mass consumer and business needs, D-Link continues to offer the best value in the connectivity market by combining high-quality products with the most affordable price points.

To date, D-Link has the largest product portfolio with over 500 products for enterprise, SMB and SOHO markets. The company has a channelfriendly distribution model with evolving channel programs to match changing markets. This creates a lower total cost of ownership and a higher return on investment for companies that use D-Link products. With presence in all facets of networking, D-Link has consistently increased market share, shown strong revenue growth and is positioned for continued growth in 2005 and beyond.

#### **Corporate Headquarters**

4F, No.289, Xinhu 3rd Road, Neihu District, Taipei 114 Taiwan TEL: 886-2-2916-1600 FAX: 886-2-2914-6299 URL: www.dlink.com.tw

#### **Independent Auditor**

**KPMG Peat Marwick** 156, 6F., Min-Sheng East Road Sec. 3 Taipai Taiwan, R.O.C. TEL: 886-2-2715-9999 FAX: 886-2-2715-9888

#### **Transfer Agent**

China Trust Commercial Bank 83, 6F., Chung-Ching South Road Sec. 1 Taipai Taiwan, R.O.C. TEL: 886-2-2361-3033 FAX: 886-2-2311-6723

#### **Investor Relations**

4F, No. 289, Xinhu 3rd Road, Neihu District, Taipai 114 Taiwan TEL: 886-2-2916-1600 FAX: 886-2-2914-6299 URL: ir.dlink.com

#### **Board of Directors**

Ken Kao Chairman & CEO

**J.C. Liao** Director & President

**A.P. Chen** Director & CFO

Charley Chang Director

Kenneth Tai Independent Director

John Lee Director

Chung-Yu Wu Director

Joan Chen Independent Supervisor

Hui-Ci Hu Supervisor

## D-LINK CORPORATION AND SUBSIDIARIES Consolidated Financial Statements December 31, 2003 and 2004 (With Independent Auditors' Report Thereon)

#### **Independent Auditors' Report**

The Board of Directors D-Link Corporation:

We have audited the consolidated balance sheets of D-Link Corporation and subsidiaries as of December 31, 2003 and 2004, and the related consolidated statements of income, changes in stockholders' equity, and cash flows for the years then ended. These consolidated financial statements are the responsibility of the company's management. Our responsibility is to express an opinion on these consolidated financial statements based on our audits. We did not audit the financial statements of certain consolidated subsidiaries included in the consolidated financial statements. The total assets of these subsidiaries were NT\$824,258 thousand and NT\$1,415,984 thousand as of December 31, 2003 and 2004, respectively, and their total revenue was NT\$1,955,336 thousand and NT\$3,018,760 thousand for the years ended December 31, 2003 and 2004, respectively. Those financial statements were audited by other auditors whose reports have been furnished to us, and our opinion, insofar as it relates to the amounts included for those subsidiaries, is based solely on the reports of the other auditors.

We conducted our audits in accordance with auditing standards generally accepted in the Republic of China. Those standards require that we plan and perform the audit to obtain reasonable assurance about whether the financial statements are free of material misstatement. An audit includes examining, on a test basis, evidence supporting the amounts and disclosures in the financial statements. An audit also includes assessing the accounting principles used and significant estimates made by management, as well as evaluating the overall financial statement presentation. We believe that our audits and the reports of the other auditors provide a reasonable basis for our opinion.

In our opinion, based on our audits and the reports of the other auditors, the consolidated financial statements referred to above present fairly, in all material respects, the financial position of D-Link Corporation and subsidiaries as of December 31, 2003 and 2004, and the results of their operations and their cash flows for the years then ended, in conformity with accounting principles generally accepted in the Republic of China.

Hsinchu, Taiwan (the Republic of China) March 25, 2005

The accompanying consolidated financial statements are not intended to present the financial position and results of operations and cash flows in accordance with accounting principles and practices generally accepted in countries and jurisdictions other than the Republic of China. The standards, procedures and practices to audit such consolidated financial statements are those generally accepted and applied in the Republic of China.

Assets	2003	2004	Liabilities and Stockholders' Equity	2003	2004
Current assets:	¢ 2 074 750	3 076 361	Current manuals: Chort form homorrings (note 10)	0 2 6 7 5 0	LYO LVY V
		100,020,0	_	040,100,2	4,042,007
Short-term investments (note 4)	3,511,432	1,364,172	Notes and accounts payable	4,694,414	3,293,077
Notes and accounts receivable, net (note 5)	4,478,961	5,643,083	Payables to related parties (note 18)	718,177	1,435,409
Receivables from related parties (note 18)	208,365	148,327	Current portion of long-term debts (notes 11 and 12)	2,405,966	235,533
Other financial assets - current	150,866	138,423	Other current liabilities	2,166,292	2,653,552
Inventories (note 6)	5,082,165	6,042,779	Total current liabilities	12,572,447	12,260,438
Other current assets (note 16)	939,073	855,923	Long-term liabilities bearing interest:		
Restricted assets (note 19)	894,756	1,595,013	Long-term debts and lease obligations payable,		
Total current assets	18,340,368	19,614,081	excluding current installments (note 12)	223,266	21,744
Long-term investments (notes 7 and 18):			Other liabilities:		
Long-term investments under equity method	1,411,268	1,476,267	Accrued pension (note 13)	154,532	ı
Long-term investments under cost method	806,490	675,006	Minority interest	71,265	1,686,789
Total long-term investments	2,217,758	2,151,273	Deferred income tax liability and others (notes 16	170,895	244,292
<b>Other financial assets - noncurrent</b> (note 19)	37,483	40,589	and 18)		
<b>Property, plant and equipment</b> (notes 9 and 19):			Advance receipts for capital increase from minority		
Land	95,949	38,472	shareholders	435,240	·
Buildings and improvements	2,183,773	1,729,264	Total other liabilities	831,932	1,931,081
Machinery and equipment	1,250,892	1,452,677	Total liabilities	13,627,645	14,213,263
Other equipment	528,429	586,234	Stockholders' equity (note 14):		
	4,059,043	3,806,647	Common stock	5,137,771	5,475,211
Less: accumulated depreciation	(1,315,717)	(1,498,797)	Capital surplus	2,940,261	2,894,829
Construction in progress and prepayment for			Retained earnings:		
purchases of machinery and equipment	4,258	21,551	Legal reserve	610,282	747,696
Net property, plant and equipment	2,747,584	2,329,401	Unappropriated earnings	1,724,066	2,929,260
Other assets:				2,334,348	3,676,956
Assets held for lease and idle assets (notes 8 and 9)	I	1,222,722	Unrealized valuation losses on long-term equity		
Others (notes 13 and 16)	427,880	517,461	investment	ı	(86, 840)
Total other assets	427,880	1,740,183	Foreign currency translation adjustment	197,719	150,824
			I reasury stock Total stockholders' equity	(466,671) 10 143 428	(448,/16) 11 662 764
			Commitments and contingencies (note 20)	10,110,110,	107,200,11
Total assets	\$ 23,771,073	25,875,527	lers' equity	\$ 23,771,073	25,875,527

#### **Consolidated Statements of Income**

### Years ended December 31, 2003 and 2004 (in thousands of New Taiwan dollars, except for net income per common share)

		2003	2004
Sales (note 18)	\$	25,016,221	32,245,237
Cost of goods sold (note 18)	Ŷ	17,201,907	21,437,524
		7,814,314	10,807,713
Net changes in unrealized profit on inter-company sales		362	-
Gross profit		7,814,676	10,807,713
<b>Operating expenses</b> (note 18):			
Selling		4,688,883	6,257,406
Administrative		585,967	664,930
Research and development		936,721	1,251,542
L L		6,211,571	8,173,878
Operating income		1,603,105	2,633,835
Nonoperating income:			
Interest income		36,329	86,277
Investment income on long-term investments under equity			
method, net (note 7)		196,779	140,438
Gain on disposal of investments		311,732	1,056,218
Exchange gain, net		109,234	-
Rental income (note18)		21,024	30,105
Gain on bad debt recoveries		-	50,149
Other income, net		28,598	81,914
		703,696	1,445,101
Nonoperating expenses:			
Interest expense (note 11)		157,974	193,136
Investment loss on long-term investments under cost method		174 700	100 405
(note 7)		174,799	132,495
Exchange loss, net		-	128,411
Loss on inventory obsolescence and devaluation		419,383	374,366
Loss on idle assets' valuation loss		-	35,268
In some hofens in some tenes and min ority interest		752,156	863,676
Income before income taxes and minority interest		1,554,645 172,750	3,215,260
Income tax expenses (note 16)			398,680
Income before minority interest Net income attributed to minority interest		1,381,895	2,816,580
	\$	<u>(7,760</u> ) <b>1,374,135</b>	(215,645)
Net income		<u> </u>	<u>2,600,935</u> Before After
Net income per common share (note 15)		taxes taxes	taxes taxes
Basic earnings per common share	\$	<u>3.03</u> <u>2.75</u>	<u>5.35</u> <u>4.82</u>
Diluted earnings per common share	\$	2.87 2.59	5.32 $4.80$
Basic earnings per common share - retroactive	\$	2.83 2.57	<u> </u>
Diluted earnings per common share - retroactive	\$	2.69 2.43	

D-LINK CORPORATION AND SUBSIDIARIES Consolidated Statements of Changes in Stockholders' Equity Years ended December 31, 2003 and 2004 (in thousands of New Taiwan dollars)

(24,734) (86, 840)stockholders (15,622)760,450) (49, 854)735,466) (1,634)(3,271) 79,747 (579,045) 8,206 352,669 2,600,935 95,415 **11.662.264** (54, 590)(46,895) 506,820) 9,606,995 409,383 374,135 10,143,428 equity Total (643, 096)(466, 671)(506,820) (448.716)(579,045) 524,775 55,470 Ireasury stock 79.747 197,719 (46, 895)117,972 currency translation 150.824 adjustment Foreign (86.840)(86, 840)losses on long-term Jnrealized valuation nvestment (97, 634)355,419) (15,622) 760,450) 2,600,935 (87.028) 735,466) (137, 414)(14.255)154,590) 1,379,825 ,374,135 275,530 (24, 734)(7,789),724,066 (310,764) 2.929.26( Unappro-priated earnings **Retained Earnings** 275,530) 275,530 Special reserve 523,254 137,414 87.028 610,282 747.696 Legal reserve (3, 271)2,790,203 270,719 (139,851) 253,484) 229,953 (49,854) 103,204 2.894.829 (75, 251)22,461 2,940,261 surplus Capital (138, 760)(260, 200)96,000 122,716 138,664 253,484 5,163,307 000.00 5,137,771 5.475.211 Common stock S Ś Effect of disposal of long-term equity investments on capital Effect of disposal of long-term equity investments on capital Effect of disproportionate participation in investee's capital Effect of disproportionate participation in investee's capital Unrealized valuation losses on long-term equity investment Special reserve transferred to unappropriated earnings Capital surplus transferred to common stock Directors' and supervisors' remuneration Directors' and supervisors' remuneration Convertible bonds applying for conversion Net income for 2004 Convertible bonds applying for conversion Foreign currency translation adjustment Foreign currency translation adjustment **Balance at December 31, 2003 Balance at December 31, 2004** Cancellation of treasury stock Cancellation of treasury stock **Balance at January 1, 2003** Appropriation of earnings: Appropriation of earnings: Purchase of treasury stock Purchase of treasury stock Employees' bonuses Employees' bonuses Net income for 2003 Cash dividends Cash dividends Legal reserve Legal reserve increase increase surplus surplus

### **Consolidated Statements of Cash Flows**

## Years ended December 31, 2003 and 2004

(in thousands of New Taiwan dollars)

Cash flows from an anting a stimition		2003	2004
Cash flows from operating activities:	¢ 1	274 125	2 (00 025
Net income	\$ 1,	374,135	2,600,935
Adjustments to reconcile net income to net cash provided by operating activities:		7760	(215 (45))
Net gain attributed to minority interest		7,760	(215,645)
Depreciation and amortization		560,573	586,008
Provision for inventory obsolescence and devaluation loss, allowance for		489,367	445,505
doubtful accounts, and accrued pension Investment income on long-term investments under equity method			
		196,779)	(140,438)
Investment loss on long-term investments under cost method Cash dividend received		174,799	132,495 103,744
Loss on idle assets' valuation loss		72,045	· · · · ·
	0	-	35,268
Gain on disposal of long-term investments	(.	264,085)	(71,483)
Other loss with no cash impacts		5,974	84,871
Net changes in unrealized inter-company profits		(362)	-
Provision for early redemption of convertible bonds	(2	59,596	87,806
Increase in operation-related current assets		649,066)	(2,511,491)
Increase (decrease) in operation-related current liabilities		<u>495,955</u>	(223,170)
Cash provided by operating activities	2,	<u>129,912</u>	914,405
Cash flows from investing activities:		20.000	
Decrease in receivables from related parties	,	30,000	-
Decrease (increase) in short-term investments		161,510)	2,135,278
Increase in long-term equity investments		157,142)	(239,224)
Proceeds from disposal of long-term equity investments		405,413	196,676
Additions to property, plant and equipment	(	381,179)	(1,528,797)
Proceeds from disposal of property and equipment		10,415	174,400
Increase in restricted assets		896,256)	(700,257)
Increase in deferred expenses and other assets		<u>106,685</u> )	(254,020)
Cash used in investing activities	(1,	<u>256,944</u> )	(215,944)
Cash flows from financing activities:			
Increase in minority interest		9,776	1,896,164
Increase (decrease) in advance receipts for capital increase from minority interest		435,240	(435,240)
Increase in short-term borrowings	1,	018,498	2,055,269
Decrease in long-term debts		(2,178)	(403,656)
Purchase of treasury stock		648,159)	(506,820)
Redemption of convertible bonds		(10,645)	(1,700,982)
Payments of cash dividends, directors' and supervisors' remuneration, and employees' bonuses	(	752,722)	(839,774)
Increase (decrease) in deposits in and others		(44)	18,134
Cash provided by financing activities		49,766	83,095
Effect of exchange rate changes on cash		145,953	(29,945)
Net increase in cash and cash equivalents		068,687	751,611
Cash and cash equivalents at beginning of year	2,	006,063	3,074,750
Cash and cash equivalents at end of year		074,750	3,826,361
Supplemental disclosures of cash flow information:	·		, ,
Cash payments of interest (excluding capitalized interest)	\$	97,335	90,245
Cash payments of income tax	\$	54,208	173,294
Supplementary disclosures of noncash investing and financing activities:	·		<u>,                                 </u>
Convertible bonds applying for conversion	\$	<u>409,383</u>	352,669
Current portion of long-term debts		405,966	235,533
Purchase of treasury stock		579,045	506,820
Other payables		69,114	-
Cash paid in purchase of treasury stock	\$	648,159	506,820
San anomenous in a notes to compelidated financial statements			

#### Notes to Consolidated Financial Statements

#### December 31, 2003 and 2004 (amounts expressed in thousands of New Taiwan dollars, except for per share information and unless otherwise noted)

#### 1. Organization and Principal Activities

D-Link Corporation ("D-Link") was founded in the Hsinchu Science Park in the Republic of China ("ROC") on June 20, 1987. D-Link's main activities include the research, development, production and sale of personal computers, local area network systems, wireless local area network ("LAN") and spare parts for integrated circuits.

On May 8, 2003, D-Link's shareholders' meeting resolved a spin-off whereby on August 16, 2003, D-Link separated its original design manufacturing ("ODM") and original equipment manufacturing ("OEM") operations from its D-Link brand business and transferred related operating assets and liabilities to establish Alpha Networks Inc. ("Alpha"). D-Link received 200 million common shares (par value NT\$10) from Alpha at NT\$11.77 per share.

As of December 31, 2004, D-Link and subsidiaries had about 5,600 employees.

For the purpose of preparing the consolidated financial statements, an entity is deemed a subsidiary if D-Link directly or indirectly owns 50% or more of its voting stock. The consolidated subsidiaries are summarized below.

	Percentage of Ownership at December 31,	
	2003	2004
1. D-Link Systems, Inc. ("DSI")	93	94
2. D-Link Holding Company Ltd. ("DHCL")	100	100
(1) D-Link (Europe) Ltd. ("DEL")	100	100
• D-Link (Holding) Ltd. ("DHL") and subsidiaries	100	100
• D-Link Denmark A.S. ("DDAS")	100	100
• D-Link France ("DF")	100	100
• D-Link Scandinavia AB ("DSAB")	100	100
• D-Link Iberia SL ("DI")	100	100
<ul> <li>D-Link Mediterraneo SRL ("DMSRL")</li> </ul>	100	100
• D-Link Netherlands ("DN")	100	100
<ul> <li>D-Link Deutschland ("DD") and subsidiaries</li> </ul>	100	100
(2) D-Link China Inc. ("DC")	100	100
• D-Link Electronics (Wujiang) Co., Ltd. ("DECL")	100	100

(3) D-Link Shang-Hai Co., Ltd. ("DSCL")	100	100
---	-----	-----

#### Notes to Consolidated Financial Statements

	0	of Ownership mber 31, 2004
<ul> <li>D-Link Electronics Equipment (Shang-Hai) Co., Ltd. ("DEECL")</li> </ul>	100	100
(4) D-Link Mauritius ("DM")	100	100
(5) D-Link Holding Brazil ("DB")	100	100
(6) D-Link Latin America ("DLA")	100	100
3. D-Link Canada Inc. ("DCI")	100	100
4. D-Link Australia Pty Ltd. ("DAPL")	100	100
5. D-Link Taiwan Inc. ("DTI")	98	100
6. D-Link International Pte. Ltd. ("DLI")	100	100
• D-Link Middle East FZCO ("DMEFZCO")	50	50
• D-Link Middle East ("DME")	51	-
• D-Link Sudamerica S.A. ("DSA")	100	100
7. Alpha Networks Inc. ("Alpha")	100	60
• Alpha Solutions Co., Ltd. ("Alpha Solutions")	100	100
Redsonic Technology Co., Ltd.	-	100
• Alpha Holding Inc. ("AHI")	100	100
* D-Link Asia Investment Pte. Ltd. ("DAIPL")	100	100
- D-Link Dongguan Ltd. ("DDL")	100	100
* Tong Ying Trading (Shenzhen) Co., Ltd.	-	100
* Alpha Networks (Chengdu) Co., Ltd.	-	100
• Des Voeux Ltd.	-	100
* Alpha Network Inc.	-	100
8. Yeo-Chia Investment Ltd. ("YCI")	100	100
Xtramus Technology Corporation ("XTC")	80	78
9. Yeo-Mao Investment Ltd. ("YMI")	100	100
10. D-Link Technology Venture Capital Investment Inc. ("DTVCI)	100	100

DME and DSA were subsidiaries of DLI that transferred their operations to DMEFZCO and DLA in 2003. DME and DSA were not consolidated in the accompanying 2003 consolidated financial statements; however, DMEFZCO and DLA were consolidated in the accompanying consolidated financial statements as of and for the year ended December 31, 2003. From the economic substance point of view, there is no change in the consolidated entities.

#### Notes to Consolidated Financial Statements

D-Link sold DAIPL, DDL and AHI to Alpha in 2004. DAIPL, DDL and AHI were consolidated in the accompanying consolidated financial statements as of and for the year ended December 31, 2004. From the economic substance point of view, there is no change in the consolidated entities.

D-Link Russia and D-Link Hong Kong, were the subsidiaries of DHCL, and Netpro International Trading (Shanghai) Co., Ltd. were the subsidiaries of DSCL and Wink-Link System, Inc. that were not consolidated in the accompanying consolidated financial statements as of and for the years ended December 31, 2003 and 2004, and Viva Wisdom Services Co. Ltd. was the subsidiary of DTI that were not consolidated in the accompanying consolidated financial statements as of and for the year ended December 31, 2003, since the total assets and total revenue of the above subsidiaries were less than 10% of D-Link's respective assets or revenues.

#### 2. Summary of Significant Accounting Policies

The accompanying consolidated financial statements are prepared in accordance with accounting principles generally accepted in the ROC. The major accounting policies and measurement basis adopted in preparing the accompanying consolidated financial statements are summarized as follows:

(1) Accounting principles and consolidation policy

These consolidated financial statements are not intended to present the financial position of D-Link and the related results of operations and cash flows based on accounting principles and practices generally accepted in countries and jurisdictions other than the ROC.

The consolidated financial statements include the accounts of D-Link and subsidiaries in which D-Link directly or indirectly owns greater than 50 percent of the subsidiary's voting shares and is able to exercise control over the subsidiary's operations and financial policies. However, if a subsidiary's total assets and revenues do not exceed 10% of D-Link's total assets and revenues and the unconsolidated subsidiaries' total assets and revenues do not exceed 30% of D-Link's total assets and revenues, the subsidiaries could be excluded from consolidation.

All significant inter-company balances and transactions are eliminated in consolidation.

The difference between the net purchase price and the net equity of the acquired subsidiary is accounted for as consolidated debit or credit (included in "other assets" or "other liabilities" on the accompanying consolidated balance sheets) and amortized from 5 to 10 years using the straight-line method.

#### Notes to Consolidated Financial Statements

#### (2) The spin-off

The accounting treatment for D-Link's spin-off of ODM/OEM operations to establish Alpha and obtaining the common stock of Alpha in return was based on the net book values of the assets transferred (less impairment loss, if any) minus the liabilities as the cost of acquiring Alpha's common stock. There were no exchange gains or losses.

#### (3) Cash equivalents

D-Link considers all highly liquid investments, such as investments in bonds with repurchase agreements, with a maturity of three months or less to be cash equivalents.

(4) Foreign currency transactions and translation

D-Link and its subsidiaries record transactions in their respective local currencies. Foreign currency transactions are recorded at the exchange rate prevailing on the transaction date. At the balance sheet date, monetary assets and liabilities denominated in foreign currencies are translated using the exchange rates on that date. The resulting exchange gains or losses from settlement of such transactions or translation of monetary assets and liabilities are reflected in the accompanying consolidated statements of income.

The financial statements of foreign subsidiaries are translated into New Taiwan dollars at the exchange rates prevailing on the balance sheet date, with the exception of stockholders' equity, which is translated at historical rates, and revenues, costs and expenses, which are translated at the weighted-average exchange rates during the reporting period. Translation differences resulting from the translation of such financial statements into New Taiwan dollars are recorded as a foreign currency translation adjustment, a separate component of stockholders' equity.

(5) Short-term investments

Short-term investments are stated at the lower of cost or market value. Market value is determined using the net asset value of open-end mutual funds on the last day of the period, and the average closing price of the last month of the period for domestic publicly listed securities and the closing price on the last day of the period for foreign publicly listed securities.

(6) Allowance for doubtful accounts

The allowance for doubtful accounts is provided based on accounts receivable aging analysis and the expected collectibility of accounts receivable.

#### Notes to Consolidated Financial Statements

#### (7) Inventories

Inventories are stated at the lower of cost or market value. Except for DCI and DIL, D-Link and its subsidiaries determine cost by using the weighted-average method. DCI and DIL determine cost by using the first-in, first-out method (starting from November 2003, DCI changed to the weighted-average method). The market value of raw materials is determined on the basis of replacement cost, and the market values of finished goods and work in process are determined on the basis of net realizable value.

#### (8) Long-term equity investments

Long-term equity investments in publicly traded companies whereby D-Link directly or indirectly, owns less than 20 percent of the investee's voting shares and is not able to exercise significant influence over the investee's operations and financial policies are accounted for by the lower-of-cost-or-market method. However, if the shares of such long-term equity investments are not traded publicly, they are accounted for by the cost method. If there is evidence indicating that a decline in the value of such an investment is other than temporary, then the carrying amount of the investment is reduced to reflect its net realizable value. The related loss is recognized in the accompanying consolidated statements of income.

Long-term equity investments in which D-Link, directly or indirectly, owns between 20 percent and 50 percent of the investee's voting shares, or less than 20 percent of the investee's voting shares but is able to exercise significant influence over the investee's operations and financial policies, are accounted for by the equity method. The difference between the acquisition cost and the net equity of the investee as of the acquisition date is deferred and amortized from five to ten years using the straight-line method, and the amortization is recorded as investment income or loss in the accompanying consolidated statements of income.

If an investee company issues new shares and the D-Link and subsidiaries do not acquire new shares in a proportion to its original ownership percentage, the equity in the investee's net assets will be changed. The change in the equity interest shall be used to adjust the capital surplus and long-term investments accounts.

For long-term equity investments in which D-Link owns less than 50% of an investee's voting shares and the investees are unable to forward their audited financial statements in a timely fashion, D-Link recognizes its share of the income or losses of the investee in the following year. Such time lag in recording the investee's income or losses is consistently applied afterward.

All significant inter-company transaction gains or losses with investees accounted for under the equity method are deferred. These gains or losses are recognized in the year that the gain or loss is realized through a third-party transaction or over the remaining useful life of property, plant and equipment.

#### Notes to Consolidated Financial Statements

#### (9) Property, plant and equipment

Property, plant and equipment are stated at cost. Costs associated with significant additions, improvements, and replacements to property, plant and equipment are capitalized. Repairs and maintenance are charged to expenses as incurred. Interest costs related to the construction of property, plant and equipment are capitalized and included in the cost of the related asset. Except for DCI's depreciation, which is calculated using the declining-balance method, depreciation of property, plant and equipment of D-Link and its subsidiaries is provided for by using the straight-line method over the estimated useful lives of the respective assets.

The useful lives of property, plant and equipment are as follows:

- (a) Buildings and improvements: 5~55 years.
- (b) Machinery and equipment: 3~10 years.
- (c) Transportation, office equipment and others: 2~8 years.

Gains or losses on the disposal of property, plant and equipment are accounted for as nonoperating income or expenses in the consolidated statements of income.

Property, plant and equipment held for lease are recorded as other assets and are evaluated on the basis of cost. Depreciation of property, plant and equipment held for lease is provided for by using the straight-line method over the estimated useful lives of the assets.

Property, plant and equipment not in use are classified as idle assets and are stated at the lower of carrying amount or net realizable value.

Depreciation of assets held for lease and idle assets is recorded as non-operating expense.

(10) Deferred expenses

The purchase costs of software and mold development cost are recorded as deferred expenses and are amortized over periods ranging from two to five years, on a straight-line basis.

Issuance costs of convertible bonds with a redemption right are amortized by using the straightline method over the period from the bond issue date to the expiration date of the redemption right. When the bondholders exercise the conversion right or the redemption right of the bonds before maturity, the proportionate issuance costs not yet amortized are recognized at that date.

#### (11) Convertible bonds

For convertible bonds issued with an option allowing the bondholders to redeem their bonds for cash at a premium over par value, the premium is amortized over the period from the issuance of such bonds to the initial redemption date.

#### Notes to Consolidated Financial Statements

When the bondholders exercise their conversion right, the amounts of unamortized issuance costs, forfeited unpaid interest, reserve for redemption premium, and par value of the extinguished bonds are transferred to stockholders' equity. The excess of such amounts over the par value of the certificates for conversion of convertible bonds is recorded as capital surplus in the accompanying consolidated balance sheets.

- (12) Financial derivatives
  - (a) Forward foreign currency exchange contracts

Forward foreign currency exchange contracts are purchased to hedge currency fluctuations affecting foreign currency receivables and payables. These forward exchange contract receivables and payables are recorded at the spot rate at the date of inception. The difference between the forward and the spot rate on the date the contract is entered into is amortized as an exchange gain or loss over the term of the contract. Realized and unrealized gains and losses on these contracts resulting from actual settlement or balance sheet date translation are charged or credited to current operations.

(b) Foreign currency option contracts

Foreign currency option contracts are not for trading purposes .For those contracts entered to hedge the risk of assets and liabilities, gain or losses on these contracts resulting from actual exercise and settlement are charged or credited to current operations. Contracts which are entered must not qualified to hedge the risk effectively, are make to market on the balance sheet date. The differences between the market value and book value charged or credited to current operations.

(13) Retirement plan

D-Link, DTI and Alpha have established employee noncontributory retirement plans (the "Plans") covering all regular employees in Taiwan. In accordance with the Plans, employees are eligible for retirement or are required to retire after reach certain age or service requirements. Payments of retirement benefits are based on years of service and the average salary for the six-month period before the employee's retirement. Each employee earns two months of salary for the first fifteen years of service, and one month of salary for each year of service thereafter. The maximum retirement benefit is 45 months of salary. D-Link, DTI and Alpha contribute two percent of wages and salaries to a pension fund maintained with the Central Trust of China on a monthly basis. Retirement benefits are paid to eligible participants on a lump-sum basis upon retirement. After transferring its ODM/OEM operations and employees to Alpha, D-Link paused its contribution to the pension fund from November 2003 to October 2005.

#### **Notes to Consolidated Financial Statements**

D-Link, DTI and Alpha have adopted ROC Statement of Financial Accounting Standards ("SFAS") No. 18 "Accounting for Pensions." SFAS No. 18 requires D-Link, DTI and Alpha to perform an actuarial calculation of their pension obligation as of each fiscal year-end. Based on the actuarial calculation, D-Link, DTI and Alpha recognize net periodic pension costs.

The investment companies such as YMI, YCI, DTVIC and DHCL, etc. did not recognize pension expense.

Certain of D-Link's foreign subsidiaries have defined contribution retirement plans. These plans are funded in accordance with the regulations of their respective countries. Contributions to these plans are expensed as incurred.

(14) Revenue recognition

Revenue is recognized when title to the products and the risks and rewards of ownership are transferred to the customers, which occurs principally at the time of shipment. Allowances and related provisions for sales returns are estimated based on historical experience. Such provisions are deducted from sales in the year the products are sold.

(15) Income taxes

Income taxes are accounted for under the asset and liability method. Deferred income taxes are determined based on differences between the financial statements and tax basis of assets and liabilities using enacted tax rates in effect during the years in which the differences are expected to reverse. The income tax effects resulting from taxable temporary differences are recognized as deferred income tax liabilities. The income tax effects resulting from deductible temporary differences, net operating loss carryforwards, and income tax assets is evaluated, and if it is considered more likely than not that the deferred tax assets will not be realized, a valuation allowance is recognized accordingly.

Classification of deferred income tax assets or liabilities as current or noncurrent is based on the classification of the related asset or liability. If the deferred income tax asset or liability is not directly related to a specific asset or liability, then the classification is based on the expected realization date of such asset or liability.

Income tax expense is reduced by investment tax credits in the year in which the credits arise.

According to the ROC Income Tax Law, undistributed earnings of D-Link and its subsidiaries in the ROC are subject to an additional ten percent corporate income surtax. The surtax is charged to income tax expense after the appropriation of earnings is approved by the stockholders in the following year.

### **Notes to Consolidated Financial Statements**

#### (16) Treasury stock

Pursuant to ROC SFAS No. 30, "Accounting for Treasury Stock", the outstanding shares of D-Link purchased back by itself should be recorded as treasury stock at the purchasing cost before such shares are disposed of or retired.

If treasury stock is disposed of afterward, the difference is recorded as capital surplus when the disposal price is higher than the carrying amount; when the situation is reversed, the difference is recorded as a reduction in capital surplus generated from treasury stock transaction, and any insufficiency is applied to retained earnings. The carrying amount of the treasury stock is calculated by using the weighted-average method.

When retiring treasury stock, common stock and capital surplus derived from paid-in capital in excess of par value should be eliminated proportionally. If the carrying amount of retired treasury stock is higher than the eliminated amount of common stock and capital surplus, then the difference is recorded as a reduction in capital surplus derived from treasury stock, with any insufficiency applied to retained earnings; when the situation is reversed, the difference is recorded as capital surplus.

(17) Net income per common share

Net income per common share is calculated based on the weighted-average number of common shares outstanding during the period. The effect on net income per common share from the increase in stock from the transfer of unappropriated earnings, capital surplus, and employee profit sharing is computed retroactively.

Overseas convertible bonds and domestic convertible bonds issued by D-Link in 2001 and 1999, respectively, are potential common stock. If there is a dilutive effect, both basic and dilutive net income per common share will be disclosed. For dilutive net income per common share, the net income and the weighted-average number of common shares outstanding during the period should be adjusted to include the dilutive effects of the potential common stock, assuming that they are outstanding during the whole period.

(18) Reasons for and effect of the accounting changes

Starting 2003, YCI was able to timely obtain Quie Tek Corp.'s financial statements for the recognition of its equity method investment income or loss. As a result, the 2003 and 2002 investment gains or losses from Quie Tek Corp. were all recorded in 2003. This accounting change increased D-Link and subsidiaries' investment income by \$14,828 thousand, and the effect on income from continuing operations before income tax was not significant.

# Notes to Consolidated Financial Statements

Starting 2004, D-Link, YCI, YMI and DTVCI were able to timely obtain Bothhand Enterprise Inc.'s ("BEI's") financial statements for the recognition of their equity method investment gain or loss. As a result, the 2004 and 2003 investment gains or losses from BEI were all recorded in 2004. This accounting change increased D-Link and subsidiaries' investment income by \$12,106 thousand, and the effect on income from continuing operations before income tax was not significant.

# 3. Cash and Cash Equivalents

	December31,		
	2003	2004	
Cash on hand; checking and savings accounts	\$ 2,561,926	1,722,488	
Time deposits	497,824	2,089,870	
Bonds with repurchase agreements	15,000	14,003	
	\$ 3,074,750	3,826,361	

#### 4. Short-term Investments

The components of short-term investments as of December 31, 2003 and 2004, are summarized below:

	December31,		
		2003	2004
Publicly listed stocks	\$	53,472	14,684
Mutual funds	_	3,474,089	1,361,470
		3,527,561	1,376,154
Less: allowance for decline in market value	-	(16,129)	(11,982)
	\$ _	3,511,432	1,364,172
Market value	\$ _	3,526,099	<u>1,366,218</u>

# Notes to Consolidated Financial Statements

# 5. Notes and Accounts Receivable

The components of notes and accounts receivable as of December 31, 2003 and 2004, are summarized below:

		December31,		
		2003	2004	
Notes receivable	\$	149,354	51,536	
Accounts receivable	-	4,518,969	5,719,909	
		4,668,323	5,771,445	
Less: allowance for doubtful accounts	-	(189,362)	(128,362)	
	\$ <u> </u>	<u>4,478,961</u>	<u>5,643,083</u>	

#### 6. Inventories

The components of inventories as of December 31, 2003 and 2004, are summarized below:

	Decem	December31,		
	2003	2004		
Finished goods	\$ 3,903,202	5,150,566		
Work in process	514,863	422,542		
Raw materials	1,333,526	1,060,757		
	5,751,591	6,633,865		
Provision for obsolescence and devaluation	(669,426)	(591,086)		
	\$ <u>5,082,165</u>	<u>6,042,779</u>		
Insurance coverage on inventories	\$ <u>3,657,833</u>	<u>5,699,921</u>		

# Notes to Consolidated Financial Statements

### 7. Long-term Investments

Long-term investments and related investment income or loss as of and for the years ended December 31, 2003 and 2004, are summarized below:

	December 31,				
		20	003	2004	
			Percentage o	f	Percentage of
Investee	I	Book value	ownership	Book value	ownership
Equity method:					
D-Link India Ltd.	\$	267,801	35	393,973	36
Cameo Communication, Inc. (CSI)		524,300	30	525,906	29
Bothhand Enterprise Inc. (BEI)		203,350	33	206,958	32
Cellvision System Inc. (CSI)		136,656	36	154,913	36
Quie Tek Corp. (QTC)		130,281	37	123,938	35
Others	_	148,880		70,579	
	_	1,411,268		1,476,267	
Lower-of-cost-or market method:					
Abocom Systems, Inc. (ACS)		278,346	18	122,525	13
Dray Tek Corp.		99,161	13	95,653	11
Lanner Electronics Inc.	_	_	-	54,029	14
	_	377,507		272,207	
Cost method:					
Z-Com, Inc. (Z-Com)		103,285	7	43,804	7
IC Plus Corp.		84,068	13	92,457	13
Azure Venture Partners I, L.P.		-	-	97,474	3
Lanner Electronics Inc.		71,529	17	-	-
Others	_	170,101	-	169,064	-
	_	428,983		402,799	
	\$_	<u>2,217,758</u>		<u>2,151,273</u>	

The total investment gains related to investment accounted for under the equity method were \$196,799 thousand and \$140,438 thousand for the years ended December 31, 2003 and 2004, respectively.

### Notes to Consolidated Financial Statements

Starting 2003, YCI was able to obtain Quie Tek Corp.'s 2003 financial statements in a timely fashion. As a result, the 2002 and 2003 investment gains or losses from Quie Tek Corp. were all recorded in 2003. This change in accounting principle increased D-Link and subsidiaries' 2003 investment income by \$14,828 thousand, and the effect on income from continuing operations before income tax was not significant.

In 2003, BEI was unable to forward its audited financial statements in a timely fashion, and D-Link and subsidiaries recognized their share of investment gains or losses in 2004. Starting 2004, D-Link, YCI, YMI and DTVCI were able to obtain BEI's 2004 financial statements in a timely fashion. As a result, the 2003 and 2004 investment gains or losses from BEI were all recorded in 2004. This change in accounting principle increased D-Link and subsidiaries' 2004 investment income by \$12,106 thousand, and the effect on income from continuing operations before income tax was not significant.

D-Link and its subsidiary YCI made additional investments in W-Link System Inc. ("W-Link") in August 2001 through contribution of accounts receivable amounting to \$95,000 thousand and cash amounting to \$25,000 thousand, respectively. D-Link had previously provided allowance of doubtful account amounting to \$120,000 thousand for its receivables due from W-Link, and the provision was reversed when the capital increase of W-Link was concluded. The reversal was then offset with D-Link's and YCI's equity in loss of W-Link in 2003.

In 2004, D-Link sold a portion of its investment in Alpha to other companies; the selling price was \$2,003,849 thousand and the disposal gain was \$927,946 thousand.

In 2003, D-Link found there was a permanent impairment in the value of its investment in Azure Venture Partners I, L.P. and Ewave System. An investment loss equal to their carrying amount of \$69,022 thousand was recognized to reflect such decline. In 2003, YCI, YMI and DTVCI found there was a permanent impairment in the value of their equity investments in IC Plus Corporation, MaxEdge Electronics Corporation, PowerCom Technology Co., Ltd., etc. An investment loss of \$105,777 thousand was recognized to reflect such decline.

In 2004, D-Link found there was a permanent impairment in the value of its investment in Triumph Technology Inc. An investment loss equal to its carrying amount of \$3,783 thousand was recognized to reflect such decline. In 2004, YCI, YMI, DTVCI and DHL found there was a permanent impairment in the value of their equity investment in Z COM Inc., IC Plus Corporation, Max Edge Electronics., etc. An investment loss of \$128,712 thousand was recognized to reflect such decline.

In 2004, ACS was valued using the lower-of-cost-or-market method and recognized unrealized valuation losses on long-term investment of \$86,840 thousand under stockholders' equity.

## Notes to Consolidated Financial Statements

#### 8. Assets Held for Lease and Idle Assets

D-Link purchased a plant located in the Neihu district of Taipei from Globe Sun Electronic, Inc. for \$880,000 thousand, as appraised by China Credit Information Service, Ltd. The plant was temporarily leased to Globe Sun Electronic Inc. As of December 31, 2004, the plant was recorded as assets held for lease. As of December 31, 2004, the components of assets held for lease were as below:

	December 31, 2004
Cost	
Land	\$ 588,930
Building	617,920
	1,206,850
Accumulated depreciation	
Building	59,413
Net carrying amount	\$ <u>1,147,437</u>

D-Link transferred a plant and certain machinery and equipment not in use for operations to idle assets, and related allowance for evaluation loss on idle assets was as below:

	-	)ecember 31, 2004
Cost		
Building	\$	167,499
Machinery and equipment		5,741
Other equipment		2,600
		175,840
Accumulated depreciation		
Building		59,646
Machinery and equipment		3,680
Other equipment		1,961
		65,287
Less: Allowance for losses on idle asset valuation		(35,268)
Net carrying amount	\$	75,285

#### 9. Insurance Coverage of Property, Plant and Equipment

As of December 31, 2003 and 2004, insurance coverage of property, plant and equipment, assets held for lease, and idle assets amounted to \$3,337,060 thousand and \$2,854,328 thousand, respectively.

# Notes to Consolidated Financial Statements

#### 10. Short-term Borrowings

Short-term borrowings consisted of the following as of December 31, 2003 and 2004:

	December 31,				
	20	03	20	04	
	Amount	Rate %	Amount	Rate %	
Usance letters of credit	\$	1.74%~		1.68%~	
	465,460	2.00%	1,285,263	3.24%	
Unsecured borrowings under	809,859	0.796%~	70,000	1.25%~	
lines of credit		2.005%		1.35%	
Secured loans	1,312,279	1.41%~	3,287,604	0.79%~	
		4.5%		4.25%	
	\$ <u>2,587,598</u>		<u>4,642,867</u>		
Unused credit facilities	\$ <u>2,121,456</u>		<u>5,630,638</u>		

### 11. Bonds Payable

The components of bonds payable as of December 31, 2003 and 2004, are summarized below:

	Decemb	December 31,		
	2003	2004		
Bonds payable	\$ 1,763,867	31,750		
Provision for early redemption	236,127	-		
Less: current portion of bonds payable	(1,999,994)	(31,750)		
	<u> </u>			

A summary of the major terms of the bonds payable outstanding as of December 31, 2003 and 2004, is as follows:

- (1) The second issuance of domestic convertible bonds
  - Par value: \$1.5 billion.
  - Issue date: September 28, 1999.
  - Issue price: at par value.
  - Duration: seven-years, maturing on September 27, 2006.
  - Coupon rate: 0%
  - Conversion objective: D-Link's common stock.
  - Conversion price:

## Notes to Consolidated Financial Statements

The conversion price was 64.2 New Taiwan dollars per share when the bonds were issued. As of July 19, 2004, the conversion price was adjusted to 31.8 New Taiwan dollars per share based on the prescribed formula.

Conversion period:

The bondholders may exercise their conversion right at any time during the period from three months after the issuance date to ten days before the maturity date, by converting the bonds into a certificate for conversion of convertible bonds, and then converting the certificate into common stock.

Redemption right:

The bondholders may redeem their bonds within the first thirty days of the third year and the fifth year after the issuance date, at a redemption price of 121.82% and 143.56%, respectively, of the par value of the bonds at such dates. The bondholders may also redeem their bonds within the period from the beginning of the sixth year after the issuance date to ten days prior to the maturity date, at their par value.

As of December 31, 2004, the convertible bonds had been fully converted or redeemed.

- (2) The first issuance of foreign convertible bonds
  - · Par value: US\$40 million.
  - <sup>.</sup> Issue date: March 21, 2001.
  - ' Issue price: at par value.
  - Duration: five-years, maturing on March 21, 2006.
  - Coupon rate: 0%
  - Conversion objective: D-Link's common stock or global depository receipts (GDRs).
  - Conversion period:

The bondholders may exercise their conversion right at any time during the period from thirty days after the issuance date to thirty days before the maturity date, by converting the bonds into a certificate for conversion of convertible bonds, and then converting the certificate into common stock or GDRs.

### Notes to Consolidated Financial Statements

Conversion price:

The conversion price was 50 New Taiwan dollars per share when the bonds were issued. On July 19, 2004, the conversion price was adjusted to 27.76 New Taiwan dollars per share based on the prescribed formula.

Redemption right:

The bondholders may redeem their bonds within the first thirty to sixty days of the first, second, third and the fourth year after the issuance date, at a redemption price equal to the par value of the bonds at such dates. If more than 90% of the bonds have been converted to common stock or redeemed by bondholders, D-Link has the right to redeem all the outstanding bonds at a redemption price equal to their par value.

As of December 31, 2004, convertible bonds amounting to \$31,750 thousand had been converted, and they were fully converted in February 2005.

- (3) The first issuance of domestic guaranteed straight bonds
  - Par value: \$600 million.
  - Issue date: December 24, 2001.
  - Issue price: at par value.
  - Duration: three-years, maturing on December 24, 2004.
  - Coupon rate: 2.65%, interest paid annually on December 24.
  - Issue terms: The principal of the bonds will be fully paid at one time upon the maturity of the bonds.[CORRECT INDENTATION AND LINE SPACING BELOW]
  - Commitment: the bonds are guaranteed by the Chiao Tung Bank. D-Link's committed to maintain a current ratio (current assets/current liabilities) over 150% and a debt ratio (liabilities /equities) lower than 100%. These financial ratios should be determined based on D-Link's audited financial statements.

On December 20, 2004, the bonds were fully paid.

Interest expense on bonds payable in 2003 and 2004 amounted to \$75,496 thousand and \$103,706 thousand, respectively.

In 2003 and 2004, convertible bonds amounting to \$412,378 thousand and \$355,068 thousand, respectively, were converted. The excess of the conversion price over the par value of the certificates for conversion of the convertible bonds issued amounted to \$270,719 thousand and \$229,953 thousand as of December 31, 2003 and 2004, respectively, and was included in capital surplus in the accompanying consolidated balance sheets.

#### 18

## **D-LINK CORPORATION AND SUBSIDIARIES**

## Notes to Consolidated Financial Statements

# 12. Long-term Debts and Lease Obligations Payable

(1) Long-term debts

Bank	Credit Line and		Decem	ber 31,	Pledged
	Purpose	Period and Redemption	2003	2004	Assets
Chiao Tung Bank	<b>1</b>	Due by March 26, 2005; the principal will be paid in 3 half- yearly installments starting from March 26, 2002	\$ 600,000	200,000	Plant (refer to note 19)
Less: cu	rrent portion of long	g-term debts	400,000	200,000	
Rate			\$ <u>200,000</u> 5.20%	- 5.20%	

The long-term debts are all secured. Certain property was pledged as collateral for long-term debts (please see note 19).

On August 14, 2003, D-Link updated the contract with Chiao Tung Bank. In this contract, Chiao Tung Bank agreed to cancel the pledge of plant and equipment; however, the rate of 4.95% was increased to 5.2%. D-Link must maintain a current ratio (current assets/current liabilities) over 150% and a debt ratio (liabilities/equities) lower than 100%. These financial ratios should be determined based on the D-Link's audited financial statements. If D-link could not keep the financial ratios, Chiao Tung Bank will change the rate to the prime loan rate. The long-term debts were fully repaid in March 2005.

(2) Lease obligations payable

The components of lease obligations payable as of December 31, 2003 and 2004, are summarized below:

	December 31,		
		2003	, 2004
Lease obligations payable	\$	29,238	25,527
Less: current portion of lease payable	_	(5,972)	(3,783)
	\$ _	23,266	21,744

## Notes to Consolidated Financial Statements

According to the agreement, D-Link Systems and Alpha Holding Inc. issued some notes payable to the leasing company. The par value of the unpaid notes as of December 31, 2004, are summarized below:

#### Year ending December 31,

2005	\$ 6,738
2006	6,738
2007	4,501
2008	3,439
2009 and after	6,305
	\$ 27,721

### **13. Retirement Plans**

The following table sets forth the benefit obligation and accrued pension balance as of December 31, 2003 and 2004:

		December 31,		
		2003	2004	
Benefit obligation:				
Nonvested benefit obligation	\$	(192,277)	(205,138)	
Vested benefit obligation	_	(3,390)	(20,850)	
Accumulated benefit obligation		(195,667)	(225,988)	
Projected future salary increase	_	(133,068)	(153,208)	
Projected benefit obligation		(328,735)	(379,196)	
Fair value of plan assets	_	144,607	393,031	
Funded status		(184,128)	13,835	
Unrecognized net transition obligation		10,211	9,696	
Unrecognized net gain (loss)		20,798	14,815	
Additional minimum pension liability	_	(1,413)	(325)	
Prepaid pension cost (Accrued pension cost)	\$ _	(154,532)	38,021	

The components of D-Link's, DTI's and Alpha's net periodic pension cost for 2003 and 2004 are summarized as follows:

		2003	2004
Service cost	\$	41,434	46,532
Interest expenses		9,223	11,506
Actual returns on pension fund		(2,019)	(3,581)
Amortization		(3,407)	(1,078)
	\$ _	45,231	<u>53,379</u>

Actuarial assumptions at December 31, 2003 and 2004, are summarized as follows:

(Continued)

## Notes to Consolidated Financial Statements

	December 31,		
	2003	2004	
Discount rate	3.50%	3.50%	
Rate of increase in future compensation levels	3.00%	3.00%	
Expected long-term rate of return on plan assets	3.50%	3.50%	

To cope with the spin-off plan stated in note 1, D-Link transferred 1,351 ODM/OEM department employees to Alpha on August 16, 2003, and committed to compensate Alpha for relevant pension liability of \$226,537 thousand based on the actuarial calculation. In proportion to the number of employees transferred, D-Link recognized curtailment gain of \$220,554 thousand. The net impact of the pension obligation amounted to \$5,983 thousand, which was recorded as other losses.

#### 14. Stockholders' Equity

#### (a) Common stock

In 1998, D-Link issued 5 million Global Depository Receipts ("GDRs"). Each GDR represents 5 common shares and was offered at ten U.S. dollars and thirteen cents per GDR. The GDRs were publicly listed on the Luxembourg Stock Exchange at September 24, 1998.

Pursuant to a stockholders' resolution on May 8, 2003, D-Link increased its common stock by \$96,000 thousand through the transfer of employee bonuses. The capital increase was registered in July 2003. The capital increase was registered with the government authorities in July 2003.

Pursuant to a stockholder's resolution on May 28, 2004, D-Link increased its common stock by \$353,484 thousand through the transfer of employees' bonuses and capital surplus of \$100,000 thousand and \$253,484 thousand, respectively. The capital increase was registered with the government authorities in August 2004.

As of December 31, 2003 and 2004, the authorized capital totaled \$6,600,000 thousand (including \$1,000,000 thousand authorized for the conversion of convertible bonds and \$250,000 thousand authorized for the issuance of the employee stock options). As of December 31, 2003 and 2004, the issued capital amounted to \$5,137,771 thousand and \$5,475,211 thousand, respectively. The par value of D-Link's common stock is ten New Taiwan dollars per share. On February 28, 2005, because the convertible bonds had been fully converted or redeemed revised, a board of directors resolution revised to \$0 the amount authorized for the conversion of convertible bonds.

### Notes to Consolidated Financial Statements

D-Link applied to the Securities and Futures Commission (SFC) to issue 25,000 thousand units of employee stock options on May 27, 2003. Each unit of employee stock options can purchase one common share, and the total amount of common shares for employee stock options is 25,000 thousand shares. D-Link will issue new common shares to redeem the stock options. The application was approved by the SFC on June 6, 2003, but the employee stock options had not been issued as of December 31, 2004.

#### (b) Capital surplus

Pursuant to the ROC Company Law, with the exception of capital surplus originating from longterm equity investments accounted for by the equity method, capital surplus can only be used to offset a deficit and cannot be used to declare cash dividends. However, capital surplus derived from additional paid-in capital and earnings from gifts received can be used to increase share capital if there is no accumulated deficit. According to current SFC regulations, capitalization of capital surplus cannot exceed a rate of ten percent and can be done only in years after the year in which such capital increase is registered with the authorities.

(c) Distribution of earnings and dividend policy

After establishing the legal and special reserve, earnings may be distributed in the following order in accordance with D-Link's articles of incorporation (revised on May 28, 2004): 2% as remuneration to directors and supervisors and 5%~10% (originally 12.5%) as employee bonuses. An additional reserve on certain earnings may also be retained. The remaining earnings may be distributed as stockholders' dividends.

According to the ROC Company Law, D-Link must retain 10% of its annual income as a legal reserve until such retention equals the amount of authorized common stock. The retention is accounted for by transfers to a legal reserve upon approval at a stockholders' meeting. The legal reserve can only be used to offset an accumulated deficit, and when it reaches an amount equal to one-half of the paid-in share capital, one-half of legal reserve may be transferred to common stock.

According to ROC SFC regulations, an ROC publicly listed company should retain a special reserve equal to any deductions made to stockholders' equity related to items such as foreign currency translation adjustments before distribution of earnings which were generated after 1999. If the aforementioned deduction of stockholders' equity is reversed, the same amount could be removed from special reserve and transferred to unappropriated earnings.

D-Link has adopted the remaining dividend policy based on the industry environment, business growth, and long-term financial planning. D-Link considers the capital budget to determine the distribution of stock dividends accompanied by cash dividends, which should be no less than 10% of total dividends.

## Notes to Consolidated Financial Statements

Information about the dividends to shareholders, directors' and supervisors' remuneration and employees' bonuses of 2002 and 2003 that were distributed from unappropriated earnings is as follows:

	2002	2003
Dividends per common share: Cash Stock (per value)	\$  1.50 	1.50 
	2002	2003
Employees' bonuses—common stock (par value) Employees' bonuses—cash Directors' and supervisors' remuneration	\$  96,000 1,634 <u>15,622</u> <b>113,256</b>	100,000 54,590 <u>24,734</u> <b>179,324</b>

D-Link distributed employees' stock bonuses constituting 1.86% and 1.95% of its outstanding shares as of December 31, 2002 and 2003, respectively. Assuming that employees' bonuses and directors' and supervisors' remuneration were recognized as periodic expenses, net income per common share for 2002 and 2003 would be adjusted to \$1.44 and \$2.23, respectively, in New Taiwan dollars.

The actual distribution of employees' bonuses and directors' and supervisors' remuneration for 2004 is subject to the proposal of the board of directors and a resolution of the stockholders. Relevant information would be available on the Market Observation Post System of the Taiwan Stock Exchange after the related meetings.

(d) Treasury stock

D-Link bought back 26,020 thousand common shares for \$755,470 thousand from October to February 2003 to maintain its credit and stockholders' equity. Based on the resolution of D-Link's board of directors, these treasury shares were cancelled on February 24, 2003, common stock of \$260,200 thousand and capital surplus of \$139,851thousand were eliminated, and the insufficiency amounting to \$355,419 thousand was deducted from retained earnings.

Pursuant to the board of directors' resolution on October 28, 2003, D-Link bought back 12,000 thousand common shares for \$466,671 thousand to fulfill the purpose of its employee stock purchasing plan. D-Link bought back 13,876 thousand common shares for \$506,820 thousand in 2004 to maintain its credit and stockholders' equity. Based on the resolution of D-Link's board of directors, these treasury shares were cancelled on July 17, 2004, common stock of \$105,540 thousand and capital surplus of \$58,263 thousand were eliminated, and the insufficiency amounting to \$248,928 thousand was deducted from retained earnings. The capital decrease was registered with the government authorities on August 11, 2004.

(Continued)

## Notes to Consolidated Financial Statements

Based on the resolution of D-Link's board of directors, 112,044 thousand shares of treasury stock were cancelled on December 27, 2004, common stock of \$33,220 thousand and capital surplus of \$16,988 thousand were eliminated, and the insufficiency amounting to \$61,836 thousand was deducted from retained earnings. The capital decrease was registered with the government authorities on January 11, 2005.

As of December 31, 2004, D-Link had bought back 12,000 thousand common shares for \$448,716 thousand, recorded under stockholders' equity.

Pursuant to the ROC Securities and Exchange Law, treasury stock should not exceed 10% of a company's total issued shares, and the total amount of the treasury stock should not exceed the aggregation of retained earnings, capital surplus derived from paid-in capital in excess of par value, plus other realized capital surplus. Based on the financial statements of D-Link in 2003, the maximum number of shares and the maximum amount D-Link could buy back on December 31, 2004, were 54,752 thousand shares and \$6,483,873 thousand, respectively.

According to SFB regulations, treasury stock cannot be pledged as collateral. Until the treasury stock is transferred, it does not carry any shareholder rights.

#### 15. Net Income per Common Share

	2003		20	04
	Before taxes	After taxes	Before taxes	After taxes
Basic net income per common share:				
Income applicable to common stockholders \$	<u>1,512,144</u>	<u>1,374,135</u>	<u>2,881,962</u>	<u>2,600,935</u>
Weighted-average common shares outstanding (thousand shares)	<u>499,812</u>	<u>499,812</u>	<u> </u>	<u> </u>
Basic net income per common share (New				
Taiwan dollars) \$	3.03	2.75	5.35	4.82
Diluted net income per common share:				
Income applicable to common stockholders \$	1,512,144	1,374,135	2,881,962	2,600,935
Dilutive effect of potential common stock:				
convertible bonds	59,596	44,697	_	
\$	1,571,740	1,418,832	2,881,962	2,600,935

Weighted-average common shares outstanding (thousand shares)

539,060

## Notes to Consolidated Financial Statements

	2003		20	004
	Before taxes	After taxes	Before taxes	After taxes
Convertible bonds assumed converted on issue day (thousand shares)	48,102	48,102	2,768	2,768
Diluted weighted-average common shares outstanding (thousand shares)	<u> </u>	<u> </u>	<u> </u>	<u> </u>
Diluted net income per common share (New Taiwan dollars)	\$ <u>2.87</u>	2.59	5.32	<u> </u>

#### 16. Income Taxes

(1) D-Link is subject to a maximum income tax rate of 25 percent. D-Link's subsidiaries are subject to the current tax rate of the countries in which they operate.

Income tax expense for 2003 and 2004 consisted of the following:

	2003	2004
Current	\$ 224,311	231,740
Deferred	(78,642)	63,888
Additional 10% income surtax on undistributed earnings	 27,081	103,052
-	\$ 172,750	<u>398,680</u>

(2) D-Link meets the requirements of a "scientific industry" as prescribed by the Statute for the Establishment and Administration of the Science Park. Therefore, D-Link is entitled to an income tax exemption on the profits generated from certain operations over a period of four or five years. Such operations relate to the expanded operations accompanying the following capital increases:

	Duration of tax exemption
2000 capital increase	January 1, 2001 ~ December 31, 2004
2001 capital increase	January 1, 2002 ~ December 31, 2005

In accordance with the "Business Mergers and Acquisitions Act", D-Link separated its ODM/OEM operations from its D-Link brand business and transferred related operations' assets and liabilities to establish Alpha on August 16, 2003. The above-mentioned income tax exemption and other related to ODM/OEM business division tax benefits could be inherited by Alpha from August 16, 2003.

(3) The components of deferred income tax assets (liabilities) as of December 31, 2003 and 2004, are summarized as follows:

(Continued)

# Notes to Consolidated Financial Statements

	December 31,		
	2003	2004	
Deferred tax assets—current:			
Investment tax credits	\$ 163,460	80,929	
Unrealized inter-company profits	117,491	155,311	
Unrealized foreign exchange loss (gain), net	(25,468)	11,931	
Allowance for decline in value of inventories	162,376	134,029	
Provision for doubtful accounts over statutory limitation	114,374	71,933	
Allowance for maintenance service cost	-	31,485	
Others	11,728	9,914	
	543,961	495,532	
Less: valuation allowance	(212,531)	(120,576)	
Net current deferred tax assets	\$ 331,430	<u> </u>	
Deferred tax assets-noncurrent:			
Investment tax credits	160,213	90,110	
Loss carry forward	486,355	473,500	
Accrued pension cost	63,388	14,675	
Investment loss on long-term equity investments in foreign	33,819	26,927	
entities			
Others	404	16,063	
	744,179	621,275	
Less: valuation allowance	(688,571)	(576,999)	
	55,608	44,276	
Deferred tax liabilities—noncurrent:			
Prepaid pension cost	(25,005)	(24,153)	
Allowance for loss on foreign investments	(41,304)	(131,689)	
Investment income on long-term equity investments in			
foreign entities	(910)	-	
Foreign currency translation adjustment	(65,906)	(50,274)	
	(133,125)	(206,116)	
Net noncurrent deferred tax liabilities	\$ <u>(77,517</u> )	<u>(161,840)</u>	
Total deferred tax assets	\$ <u>1,313,608</u>	<u>1,116,807</u>	
Total deferred tax liabilities	\$ 158,593	206,116	
Valuation allowance for deferred tax assets	\$ 901,102	697,575	

## Notes to Consolidated Financial Statements

According to the ROC Statute for Upgrading Industries, the purchase of machinery, expenditure of research and development and training of professional personnel entitles D-link and its subsidiaries in the ROC to investment tax credits. The capital investments in high tech companies, significant emerging strategic industries and venture capitals also entitle D-link and its subsidiaries in the ROC to shareholders' investment tax credits. The total amount of investment tax credit can be deducted from income tax payable over a period of five years, and the amount of the credit that can be utilized per year is limited to 50% of the year's current income tax payable. However, the foregoing limit does not apply to the last year of the investment tax credit's expiration period.

(4) As of December 31, 2004, the unused investment tax credits and related expiration dates were as follows:

Unused investment tax credits	<b>Expiration date</b>
\$ 3,207	2005
9,302	2006
11,829	2007
3,064	2007
12,800	2008
130,837	2008
\$ <u>171,039</u>	

- (5) According to the local income tax law, losses of D-Link Europe as assessed by the tax authorities can be carried forward to offset future years' taxable profits. As of December 31, 2004, the unused loss carryforwards of D-Link Europe were \$404,770 thousand with fully valuation allowance for deferred tax assets.
- (6) According to the ROC Income Tax Law, losses of Xtramus Technologies, YCI, DTVCI and Redsonic Technology Co., Ltd. as assessed by the tax authorities can be carried forward to offset the future 5 years' taxable profits. As of December 31, 2004, Xtramus Technologies', YCI's, DTVCI's, and Redsonic Technology Co., Ltd.'s unused loss carryforwards and related expiration dates were as follows:

Year	Expiry year		Amount
2001 (assessed)	2006	\$	12,462
2002 (assessed)	2007		37,889
2003 (reported)	2008		96,146
2004 (estimated)	2009		128,422
		\$_	274,919

## Notes to Consolidated Financial Statements

(7) As of the December 31, 2004, the ROC income tax authorities had examined and assessed the income tax returns of D-Link for all fiscal years through December 31, 2002, except 2000 and 2001.

D-Link disagreed with the assessments made by the tax authorities for its 1999 and 2002 income tax returns regarding tax exemption, a research and development tax credit, etc. As of December 31, 2004, the related appeals had not been approved by the tax authorities (please see note 20).

(8) In 1998, an integrated income tax system was implemented in the ROC. Under the new tax system, the income tax paid at the corporate level can be used to offset the ROC resident stockholders' individual income tax. D-link and its subsidiaries in the ROC are required to establish an imputation credit account ("ICA") to maintain a record of the corporate income taxes paid and imputation credit that can be allocated to each stockholder. The credit available to the ROC resident stockholders is calculated by multiplying the dividend by the creditable ratio. The creditable ratio is calculated as the balance of the ICA divided by earnings retained since January 1, 1998.

Information relating to the ICA of D-Link as of December 31, 2003 and 2004, is summarized as follows:

	December 31,		
	2003	2004	
Unappropriated retained earnings:			
Earned prior to January 1, 1998	\$ 194,476	194,476	
Earned after December 31, 1997	1,529,590	2,734,784	
Total	\$ 1,724,066	2,929,260	
ICA balance	\$ 97,462	<u>81,792</u>	
Expected creditable ratio for earnings distribution to resident stockholders	13.87% (actual)	12.46% (estimated)	

#### **17. Financial Instruments**

(1) Derivative financial instruments

D-Link, Alpha and DTI used foreign currency option contracts and forward foreign currency exchange contracts to hedge existing assets and liabilities denominated in foreign currencies. The counter-parties of the derivative contracts are reputable financial institutions. Therefore, management believes that the risk of default by the counter-parties is remote.

# Notes to Consolidated Financial Statements

#### (a) Non-trading purpose derivative financial instruments

(i) Foreign currency option contracts

As of December 31, 2003 and 2004, D-Link and subsidiaries had the following foreign currency option contracts outstanding:

Contract	December 31, 2003 Contract Amount (in thousands)	Maturity
Call option (buy)	USD34,000	Jan. ~ Mar. 2004
Call option (sell)	USD22,000	Jan. 2004
Call option (buy)	EUR23,250	Jan. ~ Sept. 2004
Put option (sell)	USD18,250	Jan. ~ Sept. 2004
	December 31, 2004	
Contract	Contract Amount (in thousands)	Maturity
Contract Put option (sell)	Contract Amount (in thousands) USD 13,000	<b>Maturity</b> Jan. 2005
		·
Put option (sell)	USD 13,000	Jan. 2005
Put option (sell) Put option (sell)	USD 13,000 EUR 4,000	Jan. 2005 Jan. ~ Feb. 2005
Put option (sell) Put option (sell) Put option (buy)	USD 13,000 EUR 4,000 USD 67,000	Jan. 2005 Jan. ~ Feb. 2005 Jan. ~ Mar. 2005

As of December 31, 2003 and 2004, the aforementioned options' fair value was (2,234) thousand and (13,481) thousand, respectively.

According to a ruling issued by the Accounting Research and Development Foundation, foreign currency option contracts that do not qualify as hedges are marked-to-market, with changes in value recognized in other unrealized expense. D-Link recognized this loss of about \$15,000 thousand under unrealized exchange loss.

The realized gain resulting from foreign currency option contracts was \$821 thousand and \$6,019 thousand in 2003 and 2004, respectively.

## Notes to Consolidated Financial Statements

#### (ii) Forward foreign currency exchange contracts

As of December 31, 2003 and 2004, the notional principal of outstanding forward foreign currency exchange contracts entered into was US\$43,807 thousand and US\$93,779 thousand, respectively. The details of the above forward foreign currency exchange contracts' balance as of December 31, 2003 and 2004, were as follows:

	December 31,		
	2003	2004	
Forward foreign currency exchange contract receivable	\$ 1,488,890	3,022,903	
Forward foreign currency exchange contract payables	(1,486,459)	(2,957,007)	
Discount on forward foreign currency exchange contract		1,871	
Forward foreign currency exchange contract receivables	\$ 2,431	67,767	
Fair value	\$ (125)	<u> </u>	

- (b) Fair value and risk
  - (i) Credit risk

Credit risk represents the accounting loss that would be recognized at the reporting date if counter-parties failed to perform as contracted. Credit risk will increase as the derivative instruments become more profitable. D-Link and subsidiaries entered into the above derivative contracts with reputable financial institutions. The likelihood of default on the part of the counter-parties is considered remote.

(ii) Market price risk

Market price risk represents the accounting loss that would be recognized at the reporting date for the derivative financial instruments due to the changes in market interest rates or foreign exchange rates. As D-Link and subsidiaries' derivative financial instruments are for hedging purposes, the gains or losses due to changes in the interest rates or foreign exchange rates will be naturally offset by the hedged items. As a result, market price risk is considered low.

(iii)Liquidity risk

Liquidity risk is the risk of being unable to settle derivative contracts on schedule. The purpose of these instruments held by D-Link, DTI and Alpha was to manage and hedge the changes and risks associated with foreign currency exchange rates. There is no significant liquidity risk for the related cash flows.

#### 30

### **D-LINK CORPORATION AND SUBSIDIARIES**

### Notes to Consolidated Financial Statements

The notional principals of the above derivative contracts were only reflected in the unsettled contracts. The fair value of the financial instruments disclosed herein is not necessarily representative of the potential gain or loss that could be realized under current credit and market price risks. D-Link and subsidiaries do not believe a significant loss on the above financial derivative contracts will occur.

(2) Non-derivative financial instruments

D-Link and subsidiaries' non-derivative financial assets include cash and cash equivalents, shortterm investments, notes and accounts receivable, receivables from related parties, restricted assets, other financial assets, and long-term investments. D-Link and subsidiaries' non-derivative financial liabilities consist of short-term borrowings, notes and accounts payable, payables to related parties, bonds payable, and long-term debts.

The following methods and assumptions were used to estimate the fair value of each class of non-derivative financial instruments:

- (a) The carrying amounts of cash and cash equivalents, notes and accounts receivable, restricted assets, other financial assets (pledged time deposits), notes and accounts payable, and short-term borrowings approximate their fair value due to the short-term nature of these items.
- (b) The fair value of short-term investments is based on publicly quoted market prices. Refer to note 4 for the fair value of short-term investments as of December 31, 2003 and 2004.
- (c) It is not practicable to determine the fair value of long-term investments when these investments are not publicly traded.
- (d) Except for the first issuance of domestic guaranteed straight bonds, the fair values of bonds payable are based on quoted market prices.
- (e) The fair value of long-term debts is based on the discount value of expected cash flows.
- (f) The fair value of lease obligations payable approximates their carrying value.

# Notes to Consolidated Financial Statements

Except for those disclosed in relevant footnotes, the fair values of non-derivative financial instruments as of December 31, 2003 and 2004, are shown below:

	December 31,					
	200	3	2004			
	Carrying value	Fair value	Carrying value	Fair value		
Financial asset:						
Long-term investments						
Fair value (available)	\$ 1,241,137	3,589,660	1,217,038	2,489,403		
Fair value (not available)	976,621	-	934,235	-		
Financial liabilities:						
Bonds payable	1,999,994	2,004,915	31,750	36,989		
Long-term debts	600,000	615,156	200,000	200,000		
Lease payable	23,265	23,265	21,744	21,744		

### 18. Related-party Transactions

(1) The name and relationship of the related parties with which D-Link and its subsidiaries had significant transactions are shown below:

Name	Relationship
D-Link India Ltd. (DIL)	Investee
Cameo Communications, Inc. (CCI)	Investee
Abocom Systems, Inc. (ACS)	YCI has one seat of ACS on board of directors of.
Cellvision System Inc. (CSI)	Investee
W-Link System Inc. (WSI)	Investee (currently go into liquidation)
Dray Tek Corp. (DTC)	YCI has one seat of DTC on board of directors of.
Bothhand Enterprise Inc. (BEI)	Investee
Globe Sun Electronic Inc. (GSEI)	GSEI and CCI signed a merger contract in October 2004

## Notes to Consolidated Financial Statements

- (2) Significant transactions with related parties as of and for the years ended December 31, 2003 and 2004, are summarized below:
  - (a) Sales

		2003		2004		
		Amount	Percentage of net sales	Amount	Percentage of net sales	
DIL	\$	230,562	1	298,104	1	
CCI		76,069	-	129,267	-	
Others		550,367	2	67,429		
	\$_	856,998	<u>3</u>	<u>494,800</u>	<u> </u>	

The above sales amount of CCI included the royalty income of \$2,390 thousand and \$0 thousand in the years 2003 and 2004, respectively.

The average credit terms extended to related parties and third-party customers were approximately 30-90 days. However, credit terms to related parties might be further extended when necessary.

(b) Purchases and others

	2003		2004		
	Amount	Percentage of net purchases	Amount	Percentage of net purchases	
	linouni	Purchases	1 1110 0110	purchases	
GSEI	\$ 4,187,699	22	4,576,920	20	
CCI	1,704,833	10	1,952,772	9	
CSI	401,989	2	588,387	3	
DIL	15,382	-	13,645	-	
BEI	67,410	-	111,669	-	
Others	 106,891		79,109		
	\$ 6,484,204	34	7,322,502	32	

There are no significant differences in purchasing terms between related parties and thirdparty suppliers.

If D-Links' payable for purchases from GSEI is paid off early, there will be a discount.

## Notes to Consolidated Financial Statements

#### (c) Accounts receivable/payable

		December 31,					
		20	03	2004			
		Amount	Percentage	Amount	Percentage		
Accounts receivable:							
DIL	\$	26,270	1	79,033	1		
Others	_	182,095	2	69,294	1		
	\$	208,365	3	148,327	2		
		December 31,					
		20	03	20	04		
		Amount	Percentage	Amount	Percentage		
Accounts payable:							
GSEI	\$	1,368,060	23	817,054	17		
CCI		489,740	9	436,899	9		
CSI		129,324	2	127,622	3		
BEI		29,638	-	30,739	1		
Others	_	69,475	1	23,095			
		2,086,237	35	1,435,409	30		
Less: account payable to							
GSEI	_	(1,368,060)	(23)	_			

#### (d) Financing

D-Link's interest-free loan to WSI in 2003 amounting to \$30,000 thousand (also the maximum amount in 2003) has been repaid.

12

1,435,409

718,177

\$

(e) Others

During the year ended December 31, 2003, D-Link had purchased certain computer software from DIL for \$25,272 thousand, which was recorded in other current assets.

(f) Others

D-Link purchased a plant located in the Neihu district of Taipei and leased it to GSEI. The duration of the land lease agreement is from July 2004 to May 2005. In 2004, the rental income of \$16,303 thousand had been received. GSEI provides an guarantee deposit amounted to \$8,000 thousand, which was recorded in other liabilities.

30

# Notes to Consolidated Financial Statements

#### **19. Pledged Assets**

Assets pledged as collateral as of December 31, 2003 and 2004, are summarized as follows:

			December 31,			
Pledged assets	Pledged to secure		2003	2004		
Time deposits (recorded in other financial	Customs guarantees of the Science Park					
assets-noncurrent)		\$	7,300	-		
Time deposits	Guarantees of credit lines					
(recorded in restricted assets)			564,756	1,595,013		
Time deposits	Guarantees of import tax					
(recorded in other financial						
assets-noncurrent)			-	4,000		
Time deposits	The first issuance of domestic					
(recorded in restricted assets)	guaranteed convertible bonds		330,000	_		
		\$ _	902,056	<u>1,599,013</u>		

### 20. Commitments and Contingencies

(1) Major operating leases

D-Link and Alpha purchased a plant located in the Hsinchu Science Park and entered into a land lease agreement with the Science Park Bureau. The leasing expenses for the land leased are as below:

Lease	Lessor	Description	Rental expense in 2004	Payment method
Land	Hsinchu Science Park	Sept. 1989-Sept. 2009	\$4,255 thousand	Monthly
Land	Hsinchu Science Park	Aug. 2001-Dec. 2020	\$6,009 thousand	Monthly
Land	Hsinchu Science Park	Nov. 2003-Dec. 2022	\$6,840 thousand	Monthly

### **Notes to Consolidated Financial Statements**

According to current leasing contracts, the minimum future leasing expenses for the land and offices leased by D-Link and subsidiaries are as below:

Years	Amount
2005	\$ 131,714
2006	114,353
2007	104,919
2008	157,378
2009 and after	80,959
	\$ <u>589,323</u>

- (2) As of December 31, 2003 and 2004, D-Link had outstanding letters of credit amounting to approximately \$4,498 thousand and \$0 thousand, respectively.
- (3) D-Link and Alpha entered into several royalty agreements with certain companies. According to these agreements, D-Link and Alpha are obligated to pay royalties when D-Link and Alpha sell products using the technologies specified in the royalty agreements. Total royalty expenses incurred under these agreements for the years ended December 31, 2003 and 2004, amounted to \$13,321 thousand and \$16,363 thousand, respectively.
- (4) D-Link brought a suit for breach of copyright and breach of faith against Wang Xue-Hong, Chen Wen-Ji and Chang Zhi-Ha, who are a director, the general manager and an employee, respectively, of VIA Technology, Inc. in 2002. After investigation of the suit by the prosecutor, the result was that the three defendants were subjected to public prosecution for breach of copyright, breach of faith, and the offense of obstruction of business secrets. D-Link brought an additional civil action against the three abovementioned defendants and VIA Technology, Inc., and claimed for joint and several civil damages. However, D-Link has asked the court to cancel the private prosecution and civil damages, and agreed to a compromise with the three abovementioned defendants and VIA Technology, Inc. in August 2004.
- (5) Accton Technology Company ("Accton") brought a suit for breach of the Fair Trading Law against D-Link. After public prosecution was begun by the prosecutor, Accton brought an additional civil action against D-Link and asked D-Link for civil indemnification amounting to \$100 million on May 4, 2002, in the Hsin-chu District Court. D-Link was discharged from the decision of criminal case in 2003. Accton brought a level suit in the Taiwan High Court to decrease the indemnification amount to \$10 million on July 17, 2003, but it was also dismissed without prejudice.
- (6) TC Bank brought a suit against D-Link for the reason that TC Bank had obtained the credit of D-Link from Thesaurus Co., Ltd. and asked it to pay \$ 10,714 thousand plus 5% interest from the day that the indictment was received by the process agent to the date of refunding. The suit is still being processed by TC Bank in the Hsin-chu District Court. D-Link believes that abovementioned event will not have a significant effect on operations.

# Notes to Consolidated Financial Statements

- (7) 3Com Corporation ("3Com") asserted that D-Link Systems, a D-Link's subsidiary, sold a chip that was included in products that infringed certain 3Com patents relating to network interface technology, and brought an assumpsit against D-Link and its subsidiary. D-Link is pursuing the suit with the chip suppliers. D-Link believes that the abovementioned event will not have a significant effect on operations.
- (8) D-Link is discussing with certain companies regarding patent licensing. D-Link has made reasonable accrual for these expenses and believes that the abovementioned event will not have a significant effect on operations.
- (9) D-Link disagreed with the assessments made by the tax authorities for its 1999 and 2002 income tax returns regarding a tax exemption, a research and development tax credit, etc. As of December 31, 2004, the tax authorities had not approved the appeals. D-Link's 1999 and 2002 income tax returns have been assessed by the tax authorities for additional income tax payable amounting to \$31,468 thousand and \$161,179 thousand, respectively.

#### 21. Other Information

(1) The information on labor, depreciation, and amortization expenses by function for the years ended December 31, 2003 and 2004, is summarized as follows:

	2003			2004			
	Cost of	Operating		Cost of	Operating		
Account	goods sold	expense	Total	goods sold	expense	Total	
Employee expenses							
Salaries	384,048	1,712,712	2,096,760	395,176	2,279,755	2,674,931	
Labor and health							
insurance	26,014	91,959	117,973	28,072	106,251	134,323	
Pension	14,949	54,047	68,996	14,550	73,569	88,119	
Others	29,005	193,109	222,114	20,600	241,737	262,337	
Depreciation	144,814	277,499	422,313	123,336	319,989	443,325	
Amortization	10,926	127,334	138,260	5,685	136,998	142,683	

### Notes to Consolidated Financial Statements

(2) In accordance with the Statute for Upgrading Industries, D-Link recorded a provision for loss on foreign investment equal on 20% of the foreign investment made and registered with the authority starting from 2001.

Such provision is not acceptable under the generally accepted accounting principles in the ROC. The provision has been reversed when preparing the accompanying consolidated financial statements. However, for local tax purposes, the adjustment is not posted to D-Link's books. As a result, the unappropriated earnings shown in the accompanying 2003 and 2004 consolidated financial statements exceed that in D-Link's books by \$165,217thousand and \$526,757 thousand, respectively.

#### 22. Segment Financial Information

(1) Industry information

D-Link and its subsidiaries principally operate in one industry segment: network communication products.

(2) Geographic information

The geographical breakdown of sales for the years ended December 31, 2003 and 2004, is summarized as follows:

		2003				
					Adjustments and	
	Americas	Europe	Asia	Australia	eliminations	Total
Area revenue:						
Third-party customers	\$ 7,612,503	6,171,897	10,403,000	828,821	-	25,016,221
Inter-company	376,268	22,408	16,455,448	3,734	<u>(16,857,858</u> )	
	\$ <u>7,988,771</u>	<u>6,194,305</u>	<u>26,858,448</u>	832,555	<u>(16,857,858</u> )	<u>25,016,221</u>
Area profit before taxes						
and minority interest	\$ <u>27,667</u>	40,105	1,023,177	28,465	435,231	1,554,645
Area identifiable assets	\$ <u>4,119,554</u>	2,506,335	<u>30,847,263</u>	351,756	<u>(14,053,835</u> )	23,771,073

# Notes to Consolidated Financial Statements

		2004					
		_			Adjustments and		
	Americas	Europe	Asia	Australia	eliminations	Total	
Area revenue:							
Third-party customers	\$ 8,896,913	8,040,556	14,069,862	1,237,906	-	32,245,237	
Inter-company	21,435	936	26,151,641	700	(26,174,712)		
	\$ <u>8,918,348</u>	<u>8,041,492</u>	40,221,503	1,238,606	(26,174,712)	32,245,237	
Area profit (loss) before taxes and minority							
interest	\$ <u>17,442</u>	50,571	3,174,061	8	(26,822)	3,215,260	
Area identifiable assets	\$ <u>4,468,651</u>	3,655,362	29,635,350	558,261	(12,442,097)	25,875,527	

# (3) Export sales

The export sales of D-Link and its subsidiaries in the ROC for the years ended December 31, 2003 and 2004, are summarized below:

	2003	2004
Asia	\$ 5,428,905	8,101,169
Americas	7,699,983	10,541,476
Europe	4,304,964	8,135,364
Others	878,110	2,253,459
	\$ 18.311.962	29.031.468

## (4) Major customers

There were no individual customers representing greater than 10% of consolidated revenue in 2003 and 2004.

### **International Offices**

#### U.S.A

17595 Mt. Herrmann Street Fountain Valley, CA 92708 TEL: 1-800-326-1688 URL: www.dlink.com

#### Headquarters

1F, No. 289, Xinhu 3rd Rd., Neihu District, Taipei City 114 Taiwan TEL: 886-2-2916-1600 FAX: 886-2-2914-6299 URL: www.dlink.com.tw

#### Australia

1 Giffnock Avenue, North Ryde, NSW 2113 Australia TEL: 61-2-8899-1800 FAX: 61-2-8899-1868 URL: www.dlink.com.au

#### Belgium

Rue des Colonies 11 B-1000 Brussels Belgium Tel: +32(0)2 517 7111 Fax: +32(0)2 517 6500 URL: www.dlink.be

#### Brazil

Av das Nações Unidas, 11857 cj 132 - Brooklin Novo São Paulo - SP - Brazil 04578-000 TEL: (55 11) 550 39320 FAX: (55 11) 550 39321 URL:www.dlinkbrasil.com.br

#### Canada

2180 Winston Park Drive Oakville, Ontario, L6H 5W1 Canada TEL: 1-905-8295033 FAX: 1-905-8295223 URL: www.dlink.ca

#### Chile

Isdora Goyeechea 2934 Ofeina 702 Las Condes Santiago Chile TEL: 56-2-232-3185 FAX: 56-2-232-0923 URL: www.dlink.cl

#### China

D-Link Greater China Headquarters: 8F, 1#, No.641, Tianshan Road, Shanghai 200336, China TEL +86-021-52068899 FAX: +86-021-52063299 URL: www.dlink.com.cn

#### **Czech Republic**

Vaclavske namesti 36 Praha 1 Czech Republic TEL: +420 224 247 500 FAX: +420 224 234 967 URL: www.dlink.cz

#### Denmark

Naverland 2, DK-2600 Glostrup, Copenhagen, Denmark TEL: 45-43-969040 FAX: 45-43-424347 URL:www.dlink.dk

## Europe (U. K.)

4th Floor, Merit House Edgware Road, Colindale London NW9 5AB U.K. TEL: 44-20-8731-5555 FAX: 44-20-8731-5511 URL: www.dlink.co.uk

#### Egypt

19 El-Shahed Helmy, El Masri Al-Maza, Heliopolis Cairo,Egypt. TEL:+202 414 4295 FAX:+202 415 6704 URL: www.dlink-me.com

#### Finland

Latokartanontie 7 A FI-0700 Helsinki Finland TEL: +358 (0)10 309 8840 FAX: +358 (0)10 309 8841 URL: www.dlink.fi

#### France

Le Florilege #.2, Allee de la Fresnerie 78330 Fontenay le Fleury France TEL: 33-1-30238688 FAX: 33-1-30238689 URL: www.dlink.fr

#### Germany

Schwalbacher Strasse 74 D-65760 Eschborn Germany TEL: 49-6196-77990 FAX: 49-6196-7799300 URL: www.dlink.de

#### Greece

101,Panagoulis St. 163-43 Heliopoulis Athens Greece TEL: +30 210 9914512 FAX: +30 210 9916902 URL: www.dlink.gr

#### Hungary

D-Link Hungary Rákóczi út 70-72, HU-1074 Budapest Hungary TEL: +36 (0) 1 461 30 00 FAX: +36 (0) 1 461 30 09 URL: www.dlink.hu

#### Spain

C/Sabino De Arana, 56 Bajos 08028 Barcelona Spain TEL: 34 93 4090770 FAX: 34 93 4910795 URL: www.dlink.es

#### India

D-Link House, Kurla Bandra Complex Road Off CST Road, Santacruz (East) Mumbai - 400098. India TEL: 91-022-26526696/56902210 FAX: 91-022-26528914 URL: www.dlink.co.in

#### Israel

11 Hamanofim Street Ackerstein Towers, Regus Business Center P.O.B 2148, Hertzelia-Pituach 46120. Israel TEL: +972-9-9715700 FAX: +972-9-9715601 URL: www.dlink.co.il

#### Italy

Via Nino Bonnet n. 6/b 20154 - Milano, Italy TEL: 39-02-2900-0676 FAX: 39-02-2900-1723 URL: www.dlink.it

#### Latin America

Isidora Goyeechea 2934 Ofcina 702 Las Condes Santiago - Chile S.A. TEL: 56-2-232-3185 FAX: 56-2-232-0923 URL: www.dlink.cl

#### Luxembourg

Rue de Colonies 11 B-1000 Brussels Belgium TEL: +32 (0)2 517 7111 FAX: +32 (0)2 517 6500 URL: www.dlink.lu

#### Mexico

TEL: 001-877-453-5465 URL: www.dlink.com.mx

#### Middle East (Dubai)

P.O.Box: 500376 Office No.:103, Building:3 Dubai Internet City Dubai, United Arab Emirates Tel: +971-4-3916480 Fax: +971-4-3908881 URL: www.dlink-me.com

#### Netherlands

Weena 290 3012 NJ Rotterdam Netherlands Tel: +31-10-282-1445 Fax: +31-10-282-1331 URL: www.dlink.nl

#### Norway

Karihaugveien 89 1086 Oslo, Norway TEL: +47 99 300 100 FAX: +47 22 30 95 80 URL: www.dlink.no

#### Poland

Budynek Aurum ul. Waliców 11 PL-00-851 Warszawa Poland TEL: +48 (0) 22 583 92 75 FAX: +48 (0) 22 583 92 76 URL: www.dlink.pl

#### Portugal

Rua Fernando Pohla 50 Edificio Simol 1900 Lisbon Portugal TEL: 351-21-8688493 URL: www.dlink.es

#### Russia

Grafsky per., 14, floor 6 Moscow 129626 Russia TEL: 7-095-744-0099 FAX: 7-095-744-0099 #350 URL: www.dlink.ru

#### Singapore

1 International Business Park #03-12 The Synergy Singapore 609917 TEL: 65-6774-6233 FAX: 65-6774-6322 URL: www.dlink-intl.com

#### South Africa

102-106 Witch-Hazel Avenue First Floor Block B Einstein Park II Highveld Techno Park Centurion Gauteng Republic of South Africa TEL: 27-12-665-2165 FAX: 27-12-665-2186 URL: www.d-link.co.za

#### Sweden

P.O. Box 15036, S-167 15 Bromma Sweden TEL: 46-(0)8564-61900 FAX: 46-(0)8564-61901 URL: www.dlink.se

#### Switzerland

Glatt Tower, 2.0G CH-8301 Glattzentrum Postfach 2.0G Switzerland TEL: 41-(01)-832-11-00 FAX: 41-(01)-832-11-01 URL: www.dlink.ch

#### Taiwan

4F, No. 289, Xinhu 3rd Rd., Neihu District, Taipei City 114 Taiwan (R.O.C.) TEL: 886-2-6600-0123 FAX: 886-2-6600-1188 URL: www.dlinktw.com.tw

#### Turkey

Ayazaga Maslak Yolu No:5A/5 Istanbul Turkiye TEL: +90 212 289 5659 FAX: +90 212 289 7606 URL: www.dlink.com.tr





D-Link and the D-Link logo are trademarks or registered trademarks of D-Link Corporation or its subsidiaries in the United States and other countries. All other company or product names mentioned herein are trademarks or registered trademarks of their respective companies. Copyright © 2005 D-Link Corporation/D-Link Systems, Inc.